

472

VEHICLE AND ENGINE CONTROLS

MASTER INDEX

MASTER REDEX		OROUR O	
	DACEC	GROUP G	
INTRODUCTION PAGES	PĄGES		
	1 - 7	VEHICLE AND ENGINE CONTROLS	
ALPHABETICAL INDEX ENGINE	8 - 16		
ENGINE	17 - 66 67 - 119		
ENGINE		VEHICLE AND ENGINE CONTROLO	
ENGINE	120 - 166 167 - 209	VEHICLE AND ENGINE CONTROLS	
ENGINE		ACCELÉRATOR PEDAL	473
ENGINE	210 - 245 246 - 299	ACCELERATOR CABLE	474 - 475
GEARBOX	300 - 326	CLUTCH PEDAL	476 - 477
GEARBOX	327 - 344	BRAKE PEDAL	
GEARBOX	345 - 359		478
TRANSFER BOX	360 - 378	CLUTCH MASTER CYLINDER AND PIPES	479 - 480
TRANSFÉR BOX	379 - 397	CHOKE CABLE	481
AXLES AND SUSPENSION	398 - 444	HAND THROTTLE CONTROL	482 - 483
STEERING	445 - 471	HAND THROTTLE LINKAGE	484 - 486
VEHICLE AND ENGINE CONTROLS	472 - 486		.01 100
BRAKES	487 - 517		
FUEL SYSTEM AND AIR CLEANER	518 - 579		
EXHAUST SYSTEM	580 - 593		
COOLING/HEATING	594 - 637		
COOLING/HEATING	638 - 641		
COOLING/HEATING	642 - 649		
COOLING/HEATING	650 - 655		
COOLING/HEATING	656 - 666		
BODY ELECTRICAL	667 - 740		
BODY AND CHASSIS	741 - 909		
INTERIOR TRIM	910 - 955	•	
SEATS	956 - 1036		
STOWAGE	1037 - 1046		
ACCESSORIES - PAINTS	1047 - 1074		
NUMERICAL INDEX	1076 - 1151		





473

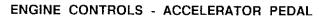
VEHICLE AND ENGINE CONTROLS

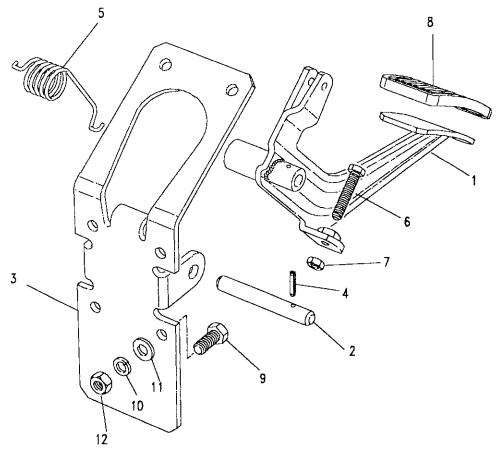
Model

DEFENDER 110 1987 onwards

Page

AFGXAA1A





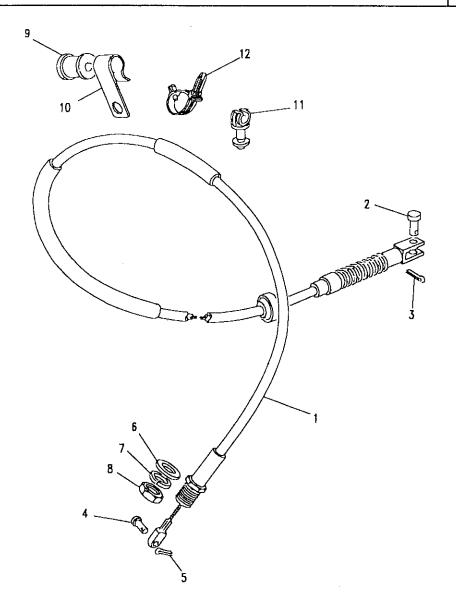
III.	Part No.	Description	Qty Remarks
9 10 11	NRC7827 NRC4475 NRC5220 PA105161L NRC9121 SH106451 NH605041L 11H1781L FS106161 WL106001L WA106041L NH106041L	Pedal accelerator Shaft pedal Bracket mounting Pin spring Spring Screw-pedal stop Nut Pad rubber Screw Washer spring Washer plain Nut	1 1 1 1 1 1 1 6 6 6 6





474

VEHICLE AND ENGINE CONTROLS



Model DEFENDER 110 1987 onwards
Page AFGXAA2A

ENGINE CONTROLS - ACCELERATOR CABLE

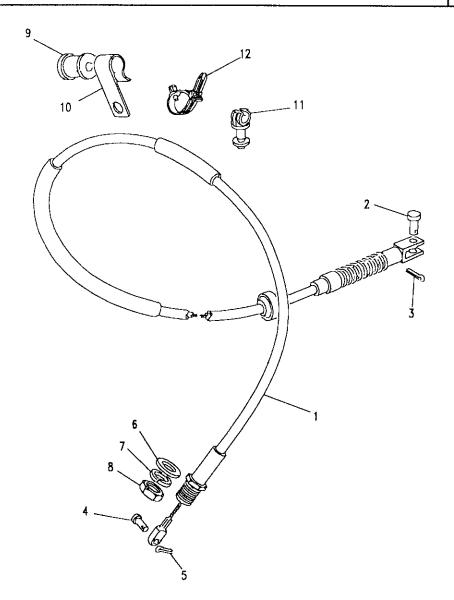
III. Part No.		Description	Qt	y Remarks
2.5 Petrol 1 NTC2086 NTC2087 NTC3460 NTC3459	ı İ	Cable accelerator I Cable accelerator I Cable accelerator I Cable accelerator I	LHS 1 RHS 1	Upto VIN 296335 Upto VIN 296249 From VIN 296336 From VIN 296250
V8 Petrol 1 NRC5494	j	Cable accelerator	1	
Diesel and Di 1 NTC2743 NTC3396		Cable accelerator I		
200Tdi 1 NTC4944 ANR1419 NTC9360 NTC4945 NTC9359	1	Cable accelerator I Cable accelerator I Cable accelerator I Cable accelerator I Cable accelerator I	RHS 1 RHS 1 LHS 1	Upto VIN JA915380 Note(1) Note(3) Note(2) Note(3)
		81, up to LA93997 846, up to LA93997 976		





475

VEHICLE AND ENGINE CONTROLS



Model DEFENDER 110 1987 onwards
Page AFGXAA2A

ENGINE CONTROLS - ACCELERATOR CABLE

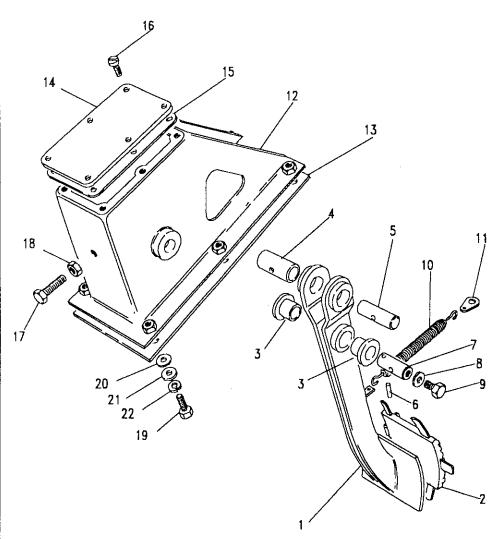
111.	Part No.	Description	Qty	Remarks
- 2	562481	Pin clevis	1	
3	PS103081L	Pin split	1	Upto VIN 455645
	PS603041L	Pin split	1	From VIN HA455646
4	NRC5502	Pin clevis	1	
5	PS102081L	Pin split	1	
	WA112081L	Washer plain	1	
7	WF112001L	Washer spring	1	
8	NT112041L	Nut	1	
9	6860L	Grommet	1	Upto VIN HA901219
10	240407	Clip-RHS	1	From VIN HA455646
				Upto VIN HA901221
	AFU1077L	Clip swivel	1	4 cylinder Petrol
				From VIN HA901222
11	79121	Clip RHS	1	200Tdi
				From VIN HA901222
	79121	Clip-LHS	1	From VIN HA455646
12	AAU3686	Strap cable LHS	1	From VIN HA455646
	ESR301	Clip swivel RHS	1	200Tdi
				From VIN JA915381





476

VEHICLE AND ENGINE CONTROLS



Model DEFENDER 110 1987 onwards
Page AFGXCA1A

ENGINE CONTROLS - CLUTCH PEDAL

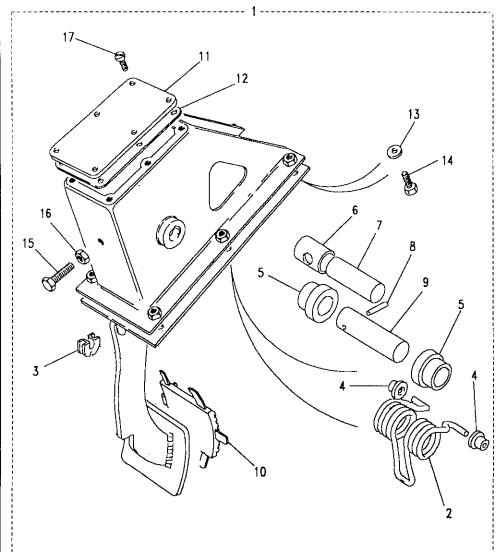
III. Part No.	Description	Qty Remarks
Up to LA939891		
1 NTC1112	Pedal assembly clutch	1
2 61K738	Pad rubber	1
2 61K738 3 272714	Bush	2
4 269783	Bush	1
4 269783 5 568883	Trunnion	1
6 50446	Pin	1
7 272712	Pin pivot	1
8 3052	Joint Washer	1
9 SH604031L	Bolt	1
10 569701	Spring	1
NRC7869	Sleeve	1
11 240708	Plate anchor	1
12 272632	Pedal Box	1
13 MUC7505	Gasket	1
14 272713	Top Cover	1
15 272819	Screw	1
16 78227	Screw	6
17 SH604081L	Bolt-pedal stop	1
18 NH604041L	Nut	1
19 GG605081	Bolt	6
20 RTC610	Washer plain	5
21 4594L	Washer plain	1
22 WM600051L	Washer spring	6
	. •	





477

VEHICLE AND ENGINE CONTROLS



Model DEFENDER 110 1987 onwards
Page AFGXCA1B

ENGINE CONTROLS - CLUTCH PEDAL

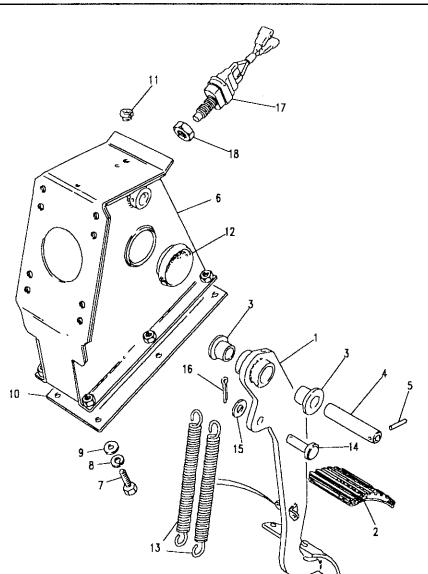
III. Part No.	Description	Qty Remarks
From LA939892		
1 ANR3400	Pedal box assembly	1
2 EDP7510L	Spring torsion	1
3 CLP3180	Bearing	1
4 DCP3212L	Nylon bush	2
5 272714	Bush	2
6 269783	Distance piece	. 1
7 568883	Trunnion	1
8 50446	Pin	1
9 272712	Pin pivot	1
10 61K738	Pad rubber	1
11 272713	Top Cover	1
12 272819	Gasket	1
13 WA108051L	Washer	6
14 SH604081L	Screw 1/4 UNF	6
15 BH108061L	Bolt M8 30	1
16 NH604041L	Nut	1
16 NH604041L	Nut	1
17 78227	Screw	6





478

VEHICLE AND ENGINE CONTROLS



Model DEFENDER 110 1987 onwards

Page AFGXCA2A

ENGINE CONTROLS - BRAKE PEDAL

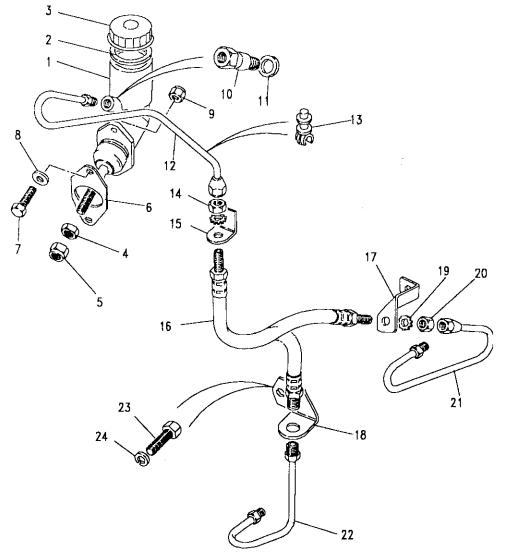
HI.	Part No.	Description	Qty	Remarks
1	NTC1210	Pedal assembly brake	1	
2	61K738	Pad rubber	1	
3	564816	Bush brake pedal	2	Part of NTC1210
4	564813	Shaft pedal	1	
5	50446	Pin	1	
6	NRC6058	Pedal Box	1	Upto VIN HA901219
	NTC7933	Pedal Box	1	From VIN HA901220
7	GG108251L	Screw	6	
8	WL108001L	Washer spring	6	
9	WA108051L	Washer plain	6	
10	MUC7506	Gasket	1	
11	338013	Plug Sealing	1	
12	AFU2627	Plug Sealing	2	
13	569291	Spring	2	
	NRC7869	Sleeve	1	
14	NRC4665	Pin clevis	1	Upto VIN HA901219
	PC112291	Pin clevis	1	From VIN HA901220
15	WA112081L	Washer plain	1	
16	PS106201	Pin split	1	
17	PRC4297	Switch brake light	1	
18	BMK1903	Nut	1	
	NRC9169	Strip sealing	1	
	NRC9233	Sealing ring	1	Upto VIN HA901219
	NTC5017	Sealing strip	1	From VIN HA901220
		-		





479

VEHICLE AND ENGINE CONTROLS



Model DEFENDER 110 1987 onwards
Page AFGXEA1A

ENGINE CONTROLS - CLUTCH MASTER CYLINDER AND PIPES

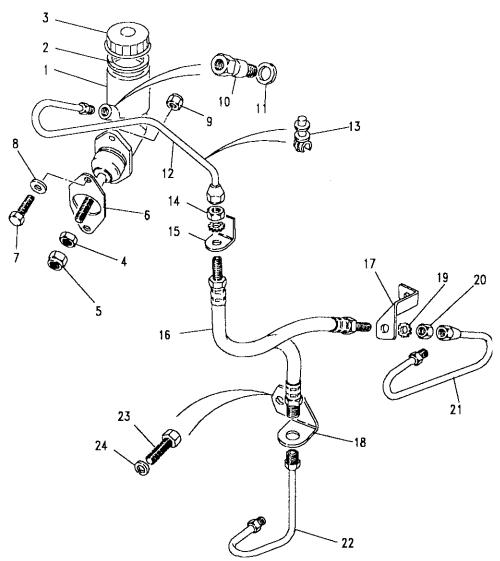
III.	Part No.	Description	Qty	Remarks
1	550732	Master cylinder clutch	1	
2	264767	Washer sealing	i	
3	500201	Cap aluminium	1	Upto VIN KA926149
	STC976	Cap plastic	1	From VIN KA926150
	8G8837L	Kit master cylinder	1	110111 1111 101020100
4	NT605041L	Nut thin	2	
5	NY605041L	Nut nyloc	1	
6	592358	Gasket	1	
7	FB108301L	Screw	2	
8	WA108051L	Washer plain	4	
9	NY108041L	Nut nyloc	2	
10	139082	Adaptor	1	
11	233220	Gasket	1	
12	NRC8330	Pipe assembly RHS	1	Note(1)
	ANR2162	Pipe assembly RHS	1	Note(2)
	NRC8329	Pipe assembly RHS	1	Note(1)
	ANR2945	Pipe assembly LHS	1	Note(2)
13	79123	Pipe Clip	2	RHS
14	NT607041L	Nut	2	4 cylinder
	NT604041L	Nut	1	V8
15	WF600071L	Washer shakeproof	2	4 cylinder
	WE600071L	Washer shakeproof	ĩ	V8
				. •





480

VEHICLE AND ENGINE CONTROLS



Model DEFENDER 110 1987 onwards

Page AFGXEA1A

ENGINE CONTROLS - CLUTCH MASTER CYLINDER AND PIPES

III.	Part No.	Description	Qty	Remarks
16	RTC4425	Hose clutch	1	4 cylinder
	NRC2211	Hose clutch	1	V8 [*]
	NRC7139	Hose clutch	1	Tdi Note(1)
	NTC9055	Hose clutch	1	Tdi Note(2)
17	NRC7441	Bracket support	1	4 cylinder
18	90577642	Bracket support	1) _
19	WE600101L	Washer shakeproof	1)V8
20	2K8686L	Nut	1	j
21	NRC9595	Pipe assembly	1	4 cylinder
22	577643	Pipe assembly	1	V8 [′]
23	BH506161L	Bolt	2	
24	WM600061L	Washer spring	2	

Note(1) Up to LA939975 Note(2) From MA939976





481

VEHICLE AND ENGINE CONTROLS

Model

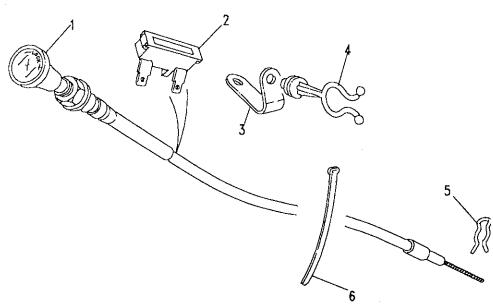
DEFENDER 110 1987 onwards

Page

AFGXGA1A

ENGINE CONTROLS - CHOKE CABLE

III.	Part No.	Description	Qty	Remarks
1	NTC1384	Cable choke	1	RHS 4 Cyl
	NTC1385	Cable choke	1	LHS 4 Cyl
	NTC3932	Cable choke	1	RHS V8
	NTC3933	Cable choke	1	LHS V8
2	RTC5816	Switch choke	1	
3	NRC8333	Bracket	1	
4	NRC8332	Cable clip	1	
5	538890L	Cable clip	1	V8
6	594594	Cable tie	1	V8

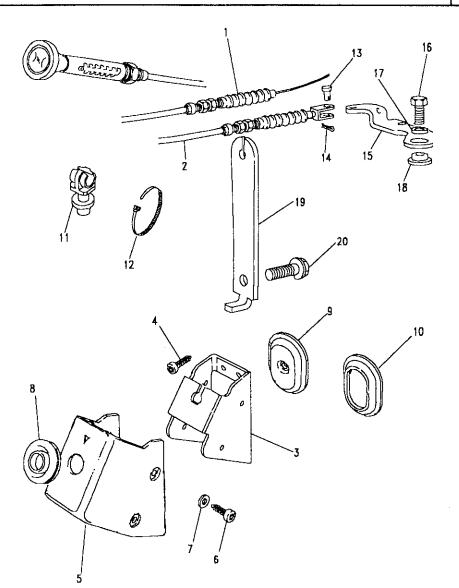






482

VEHICLE AND ENGINE CONTROLS



Model DEFENDER 110 1987 onwards
Page AFGXIA1A

ENGINE CONTROLS - HAND THROTTLE CONTROL

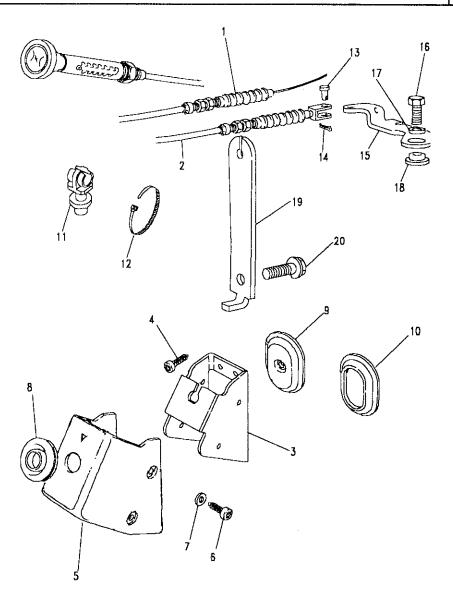
III. Part No.	Description	Qty	Remarks
4 Cylinder Po 1 NRC8560	etrol Cable hand throttle	1	
V8 1 NRC9284 NRC9285	Cable hand throttle Cable hand throttle	1	RHS LHS
Diesel 2 NTC3484 NTC3483	Cable hand throttle	1	RHS Upto VIN 456346 LHS Upto VIN 456346
NTC8554 ANR1338 NTC8553 ANR1339 3 NRC8734 4 AB610041L 5 MTC3611 6 AB608031L 7 WC105001L 8 531689 9 NRC6799	Grommet	1 1 1 1 4 1 2 2	RHS Note(1) RHS Note(2) LHS Note(1) LHS Note(2)
9 NRC6799 10 MTC1650 11 79121 12 UKC6684L 13 562481 14 PS102081	Grommet Plug blanking Clip cable Cable tie Pin clevis Pin split	1 1 1 1 1	V8-LHS Diesel Diesel Upto VIN 456346
Note(1) Note(2)	From 456347, Up to LA939975 From MA939976		





483

VEHICLE AND ENGINE CONTROLS



Model DEFENDER 110 1987 onwards
Page AFGXIA1A

ENGINE CONTROLS - HAND THROTTLE CONTROL

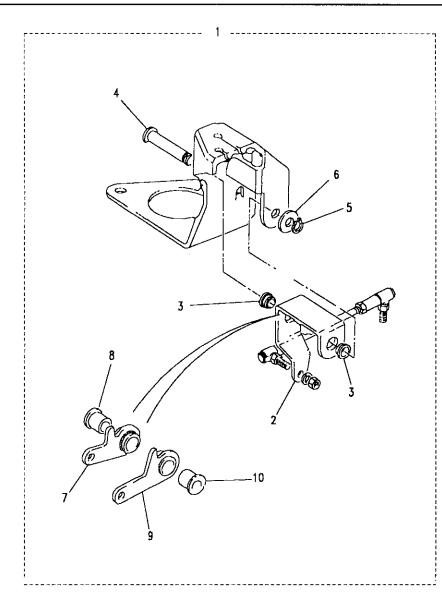
Diesel from VIN 456347 also 200Tdi 14 PS603041L Pin split 1 15 NTC8011 Lever 1 16 FS106161 Screw 1 17 WC106041L Washer plain 1 Upto 11L00029A 3900L Washer plain 1 From 11I00030A 18 NTC7240 Bush 1 Upto 11L00029A NTC8544 Bush 1 From 11L00030A 19 NTC7097 Bracket abutment 1 Upto LA939975 ANR2512 Bracket abutment 1 From MA939976 20 FS108251L Screw 1	111.	Part No.	Description	Qty Remarks
15 NTC8011 Lever 1 16 FS106161 Screw 1 17 WC106041L Washer plain 1 Upto 11L00029A 3900L Washer plain 1 From 11l00030A 18 NTC7240 Bush 1 Upto 11L00029A NTC8544 Bush 1 From 11L00030A 19 NTC7097 Bracket abutment 1 Upto LA939975 ANR2512 Bracket abutment 1 From MA939976				1
17 WC106041L Washer plain 1 Upto 11L00029A 3900L Washer plain 1 From 11l00030A 18 NTC7240 Bush 1 Upto 11L00029A NTC8544 Bush 1 From 11L00030A 19 NTC7097 Bracket abutment 1 Upto LA939975 ANR2512 Bracket abutment 1 From MA939976				ì
3900L Washer plain 1 From 11100030A 18 NTC7240 Bush 1 Upto 11L00029A NTC8544 Bush 1 From 11L00030A 19 NTC7097 Bracket abutment 1 Upto LA939975 ANR2512 Bracket abutment 1 From MA939976	16	FS106161	Screw	1
18 NTC7240 Bush 1 Upto 11L00029A NTC8544 Bush 1 From 11L00030A 19 NTC7097 Bracket abutment 1 Upto LA939975 ANR2512 Bracket abutment 1 From MA939976	17		Washer plain	1 Upto 11L00029A
NTC8544 Bush 1 From 11L00030A 19 NTC7097 Bracket abutment 1 Upto LA939975 ANR2512 Bracket abutment 1 From MA939976			Washer plain	1 From 11100030A
19 NTC7097 Bracket abutment 1 Upto LA939975 ANR2512 Bracket abutment 1 From MA939976	18		Bush	1 Upto 11L00029A
ANR2512 Bracket abutment 1 From MA939976			Bush	1 From 11L00030A
7 11011 11111000010	19			1 Upto LA939975
20 FS108251L Screw 1				1 From MA939976
	20	FS108251L	Screw	1





484

VEHICLE AND ENGINE CONTROLS



Model DEFENDER 110 1987 onwards
Page AFGXIA2A

ENGINE CONTROLS - HAND THROTTLE LINKAGE

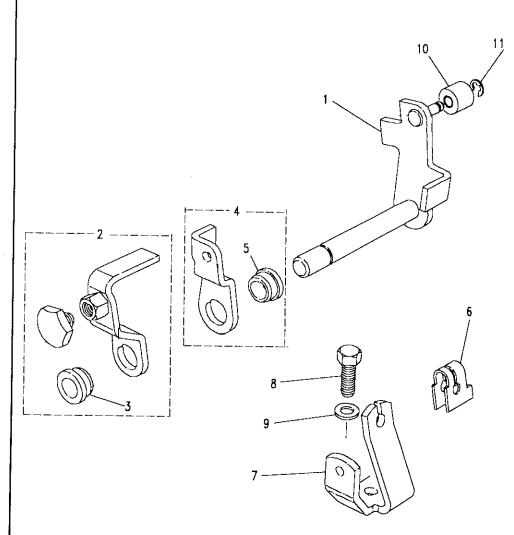
- 11	i. Part No.	Description	uty Hemarks
	iesel and Diesel	Turbo - Not 200Tdi	
1	ETC6630	Hand throttle control	1
2	ETC4678	Lever relay	1
3	613915	Bush	2
4	ETC4686	Pin-pivot	1
5	CR120081L	Circlip	1
6	WA108051L	Washer plain	1
7	ETC5182	Lever throttle assembly	1
8	522932	Bush	1
9	ETC5183	Lever hand throttle	1
1	0 522932	Bush	1





485

VEHICLE AND ENGINE CONTROLS



Model DEFENDER 110 1987 onwards
Page AFGXIA3A

ENGINE CONTROLS - HAND THROTTLE LINKAGE

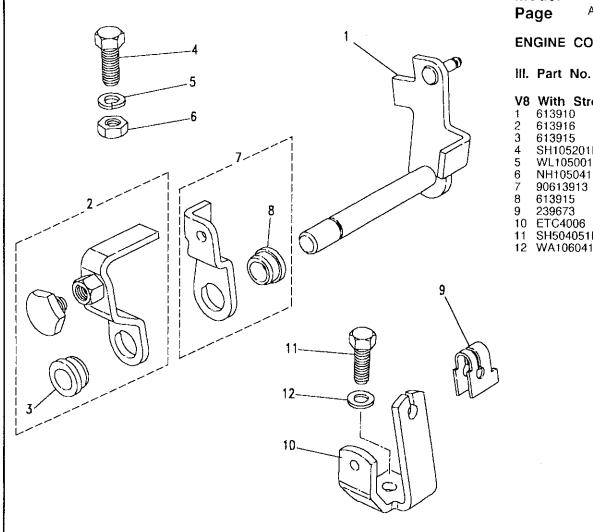
V8 with SU Carburetters 1 613910 Countershaft 1 2 613916 Lever hand throttle 1 3 613915 Bush 1 4 90613913 Lever accelerator 1 5 613915 Bush 1 6 239673 Clip 1 7 ETC7393 Bracket anchor 1 8 SH504051L Screw 1 9 WA106041L Washer plain 1 10 603237 Roller 1 11 521452 Circlip 1	III.	Part No.	Description	Qty Remarks
	1 2 3 4 5 6 7 8 9	613910 613916 613915 90613913 613915 239673 ETC7393 SH504051L WA106041L 603237	Countershaft Lever hand throttle Bush Lever accelerator Bush Clip Bracket anchor Screw Washer plain Roller	1 1 1 1 1 1 1 1 1 1 1





486

VEHICLE AND ENGINE CONTROLS



Model DEFENDER 110 1987 onwards
Page AFGXIA4A

ENGINE CONTROLS - HAND THROTTLE LINKAGE

111.	Part No.	Description	Qty Remarks
	With Stromberg 613910 613916 613915 SH105201L WL105001L NH105041L 90613913 613915 239673	•	Qty Remarks 1 1 1 1 1 1 1 1 1 1 1 1
10 11 12	ETC4006 SH504051L WA106041L	Bracket anchor Screw Washer plain	1 1 1
		reaction plant	•





487

BRAKES

MASTER INDEX

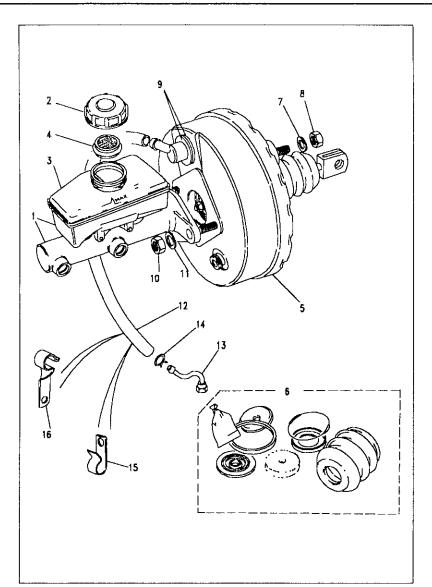
Wite tall 1149EA		GROUP H	
	PAGES	UNOUP II	
INTRODUCTION PAGES ALPHABETICAL INDEX ENGINE	1 - 7 8 - 16 17 - 66	BRAKES	
ENGINE ENGINE ENGINE ENGINE ENGINE ENGINE GEARBOX GEARBOX GEARBOX TRANSFER BOX TRANSFER BOX AXLES AND SUSPENSION STEERING VEHICLE AND ENGINE CONTROLS BRAKES FUEL SYSTEM AND AIR CLEANER EXHAUST SYSTEM COOLING/HEATING COOLING/HEATING COOLING/HEATING COOLING/HEATING COOLING/HEATING COOLING/HEATING COOLING/HEATING SEATS STOWAGE ACCESSORIES - PAINTS NUMERICAL INDEX	67 - 119 120 - 166 167 - 209 210 - 245 246 - 299 300 - 326 327 - 344 345 - 359 360 - 378 379 - 397 398 - 444 445 - 471 472 - 486 487 - 517 518 - 579 580 - 593 594 - 637 638 - 641 642 - 649 650 - 655 656 - 666 667 - 740 741 - 909 910 - 955 956 - 1036 1037 - 1046 1047 - 1074 1076 - 1151	BRAKE MASTER CYLINDER & SERVO - UP TO HA901219 BRAKE MASTER CYLINDER AND SERVO - FROM HA901220 VACUUM HOSES - AIR CONDITIONING - UPTO 279962 VACUUM HOSES - AIR CONDITIONING - FROM 279963 FRONT BRAKE PIPES FRONT BRAKE PIPES RHD FRONT BRAKE PIPES LHD FRONT BRAKE PIPES LHD FRONT BRAKE PIPES LHD FRONT BRAKE PIPES REAR BRAKE PIPES REAR BRAKE PIPES REAR BRAKE PIPES REAR DRUM BRAKES REAR DISC BRAKES HANDBRAKE LEVER HANDBRAKE CABLE	488 - 489 490 491 492 493 - 494 495 496 497 498 499 - 501 502 - 506 507 - 508 509 510 511 - 513 514 515 - 517





488

BRAKES



Model DEFENDER 110 1987 onwards

Page AFHXAA1A

BRAKES - BRAKE MASTER CYLINDER & SERVO - UP TO HA901219

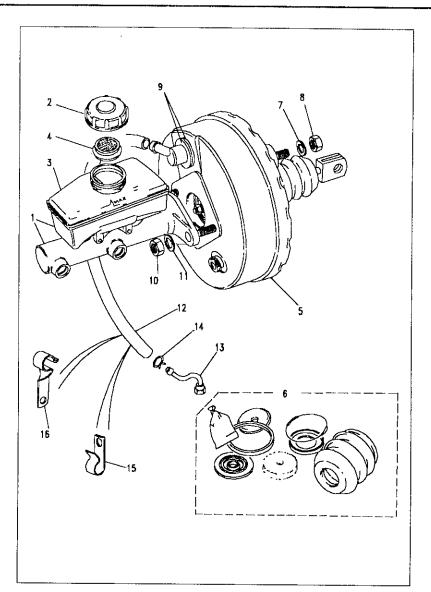
111.	Part No.		Description	Qty	Remarks
1	NRC8690		Master cylinder brake	1	
2	RTC4428		Cap master cylinder	1	
3	AEU1045		Kit fluid reservoir	1	
	AEU1044		Pin	2	
	AEU3015		Kit master cylinder	1	
4	592324		Filter	1	
	AEU1891		Seal	1	
5	NRC4775		Servo assembly	1	Note(1)
	NRC4772		Servo assembly	1	Note(2)
6	18G8951L		Kit servo repair	1	Type 50
	AEU2741		Kit servo repair	1	Type 80
7	WL108001L		Washer spring	4	71
8	FN108041L		Nut	4	
9	18G8953L		Valve non return	1	
	NH110041L		Nut	2	
11			Washer spring	2	
			· •		
No	te(1)	Type 50 - 2 centre.	227mm diameter,non return va	lve ap	perture at bottom, right of
No	te(2)		276mm diameter,non return	valve	aperture at top,left of





489

BRAKES



Model DEFENDER 110 1987 onwards
Page AFHXAA1A

BRAKES - BRAKE MASTER CYLINDER & SERVO - UP TO HA901219

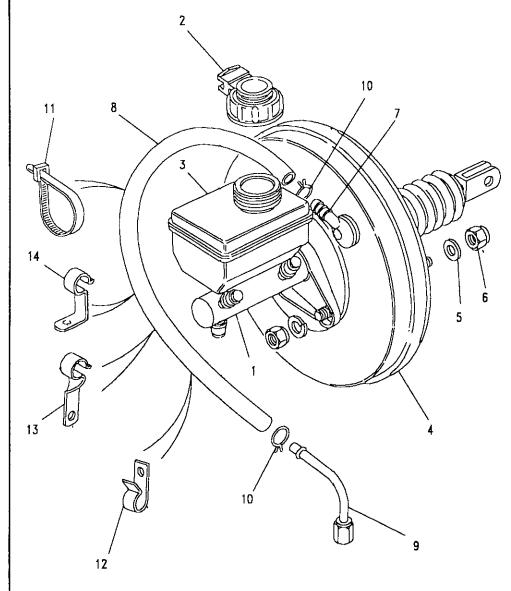
111	Part No.	Description	Qty	Remarks
13 14	CRC2131 NTC3372 NTC3372 CRC2135 569714 572548 CS600244L 568680 CS600244L 568680 240407 CS600244L 568680 614617 NRC9338 NRC9338	Vacuum Hose Vacuum Hose Vacuum Hose Vacuum Hose Vacuum Hose Adaptor pipe Clamp hose Clamp hose Cable Tie Clamp hose Cable Tie Clip hose Clamp hose Cable Tie Clip hose Clip hose Clip hose Clip hose Clip hose	1 1 1 1 2 2 3 2 3 1 2 3 1 1	Diesel turbo LHS 200Tdi LHS V8 RHS 4 cyl Petrol Diesel turbo LHS Diesel turbo LHS 200Tdi LHS 200Tdi LHS 4 cyl Petrol Diesel turbo LHS Diesel turbo LHS Diesel turbo LHS V8 Diesel turbo LHS
		Clip hose	1	200Tdi LHS





490

BRAKES



Model DEFENDER 110 1987 onwards
Page AFHXAA2A

BRAKES - BRAKE MASTER CYLINDER AND SERVO - FROM HA901220

III.	Part No.	Description	Qty	Remarks
1	STC441	Master cylinder brake	1	
2	NTC4414	Cap master cylinder	1	
3	STC492	Kit fluid reservoir	1	
	STC491	Kit master cylinder	1	
4	STC442	Servo assembly	1	Note(1)
5	WA108051L	Washer plain	4	,
6	NY108041L	Nut nyloc	4	
7	STC493	Valve non return	1	
8	CRC2131	Vacuum Hose	1	
	NTC3372	Vacuum Hose LHD	1	Tdi-Note(1)
	ANR2784	Hose vacuum LHD	1	Tdi) `´
	ANR2783	Hose vacuum RHD	1	Tdi)Note(2)
	CRC2135	Vacuum Hose	1	V8-ŔH\$ `´
9	569714	Adaptor pipe	1	4 cvl Petrol
10	572548	Clamp hose	2	.,
	CS600244L	Clamp hose	2)200 Tdi
11	568680	Cable Tie	3	LHS only
12	240407	Clip hose	1	4 cvl Petrol
13	614617	Clip hose	1	V8
14	NRC9338	Clip hose	1	200 Tdi-LHS

 Note(1)
 Up to LA939975

 Note(2)
 From MA939976

 Note(3)
 There is no repa

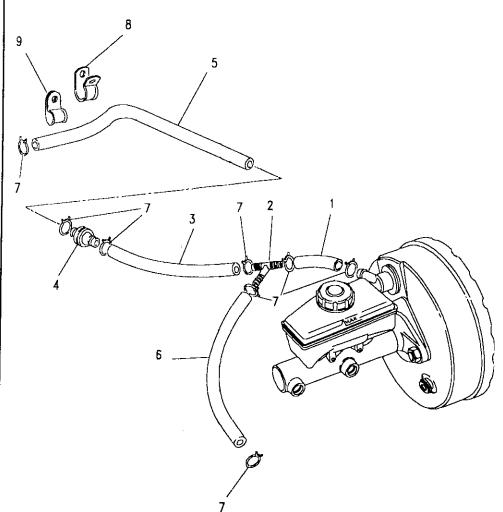
There is no repair kit for the servo assembly





491

BRAKES



Model DEFENDER 110 1987 onwards
Page AFHXAA3A

BRAKES - VACUUM HOSES - AIR CONDITIONING - UPTO 279962

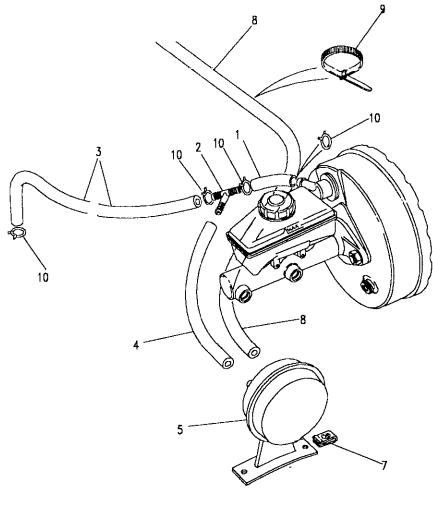
III.	Part No.	Description	Qty	Remarks
1 2 3	NRC8349 CRC2131 CRC2135 592443 NRC8629 CRC2134 CRC2131 NRC8593	Vacuum hose Vacuum hose Vacuum hose Tee piece Vacuum hose Vacuum hose Hose vacuum Valve one way	1 1 1 1 1	Petrol Diesel turbo Petrol Diesel turbo
5	NRC8352 CRC2131 CRC2131	Vacuum hose Vacuum hose Vacuum hose	1 1	Petrol Diesel
6	CRC2133 NRC8352 CRC2144 CRC2131	Vacuum hose (to engine) Vacuum hose (to engine) Vacuum hose (to pump)	1 1	Diesel turbo 4 cyl Petrol V8 Diesel
7 8 9	CS600244L CP105121L 56667	Vacuum hose (to pump) Clamp hose Clip Clip	8 1	Diesel turbo Petrol Diesel





492

BRAKES



Model DEFENDER 110 1987 onwards
Page AFHXAA4A

BRAKES - VACUUM HOSES - AIR CONDITIONING - FROM 279963

III.	Part No.	Description	Qty	Remarks
1	NRC8349	Vacuum hose	1	LHD
_	CRC2131	Vacuum hose	1	RHD
2	MUC4865	Tee piece	1	
3	CRC2131	Vacuum hose (to engine)	1	4 cyl Petrol
	NRC8352	Vacuum hose (to engine)	1	V8 RHD
	CRC2131	Vacuum hose (to engine)	1	V8LHD
	CRC2131	Vacuum hose (to pump)	1	Diesel
	NTC3372	Vacuum hose (to pump)	1	Diesel turbo LHD
	NTC3372	Vacuum hose (to pump)	1	200Tdi LHD
	NTOOSOO			Up to HA901219
	NTC8592	Vacuum hose (to pump)LHD	1	200Tdi
4	MUC4866	Vacuum hose	4	From HA901220
5	MUC1679		1	
6		Vacuum tank		
-	AB606041L	Screw	2	
7	AK612011L	Nut spire	2	
8	MWC4854	Vacuum hose	1	
9	568680	Cable Tie	3	
10	CS600244L	Clamp hose	4	



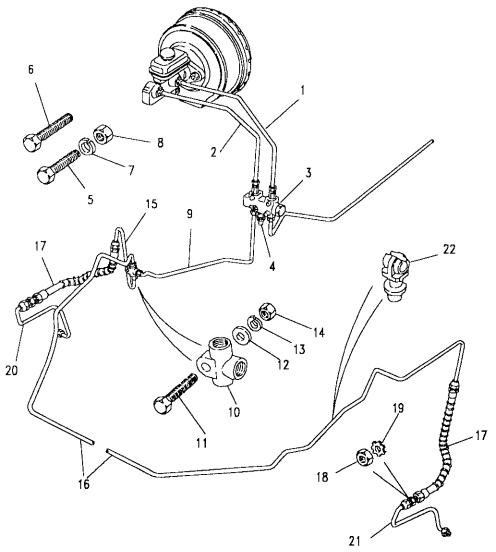




493

III. Part No.

BRAKES



Model DEFENDER 110 1987 onwards
Page AFHXCA1A

BRAKES - FRONT BRAKE PIPES

Vehicles with front disc Upto VIN HA901219	and rear drum brakes	
Upto VIN HA901219 1 NRC7901 NRC7902 2 NRC7903 NRC7904 3 NRC7871 NRC6515 4 AAU1700 5 BH106091L 6 BH10601L 8 NH106001L 8 NH106041L 9 NRC9731 10 NRC4251 11 BH106061L 12 WC106041L 13 WL106001L 14 NH106041L 15 NRC8721 16 NRC7801 17 NRC7874 18 CRC1487 19 WF110001L	Pipe brake primary Pipe brake primary Pipe brake secondary Pipe brake secondary Valve PDWA Valve PDWA/PCR Switch Bolt Washer spring Nut Pipe brake Tee piece Bolt Washer plain Washer spring Nut Pipe brake RH Pipe brake RH Pipe brake LH Hose brake Nut	1 RHS 1 LHS 1 RHS 1 LHS 1 Note(1) 1 Note(2) 1 1 1 1 1 1 1 1 1 1 1 1 1 1 1 1 1 1 1
	Washer shakeproof	4

Description

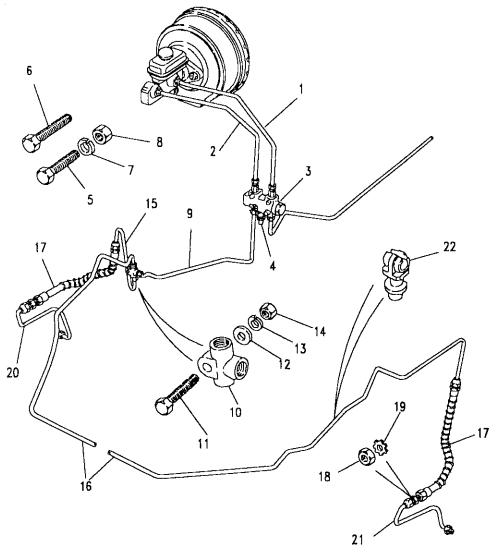
Qty Remarks





494

BRAKES



Model DEFENDER 110 1987 onwards

Page AFHXCA1A

BRAKES - FRONT BRAKE PIPES

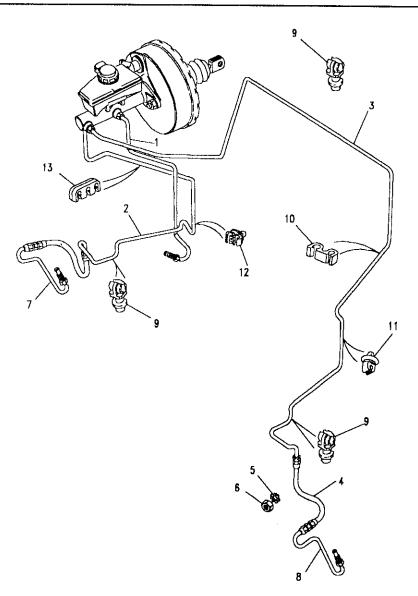
III. Part No.	Description	Qty	Remark	s	
20 NRC9575	Pipe brake RH	1	Note(3)		
ANR2946	Pipe brake RH	1	Note(4)		
21 NRC7799	Pipe brake LH	1	Note(3)		
ANR2947	Pipe brake LH	1	Note(4)		
22 CRC1250	Pipe Clip	8	,		
Note(1) Note(2) Note(3) Note(4)	PDWA = Pressure differential warning PDWA/PCR = Pressure differential pressure conscious reduction Up to LA930434 From LA930435		actuator	combined	with





495

BRAKES



Mode! DEFENDER 110 1987 onwards
Page AFHXCA2A

BRAKES - FRONT BRAKE PIPES RHD

III. Part No. Description Qty Remarks

Vehicles with front disc and rear drum brakes

 Defender
 110 - From
 VIN
 HA901222 - Upto
 VIN
 930434

 1
 NTC8452
 Pipe brake
 1
 1 NTC8452 NTC8454 2 NTC5711 3 NTC5709 Note(1) Pipe brake Pipe brake RH Note(2) Pipe brake LH NRC7874 WF110001L Hose brake Washer shakeproof CRC1487 Nut NRC9575 Pipe brake RH NRC7799 Pipe brake LH Pipe clip-single Pipe clip-double 9 CRC1250L 10 NTC1175 11 NTC1176 Pipe clip-single 12 NTC1177 Pipe clip-double

Pipe clip-triple

Note(1) Vehicles fitted with G valve Vehicles fitted with connector

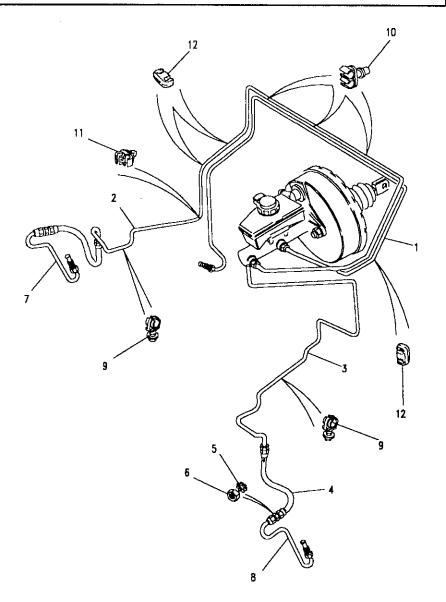
13 ADU8846L





496

BRAKES



Model DEFENDER 110 1987 onwards

Page AFHXCA3A

BRAKES - FRONT BRAKE PIPES LHD

III. Part No. Description Qty Remarks

Vehicles with front disc and rear drum brakes

Defender 110 - From VIN HA901220 - Upto VIN 930434

1	NTC8451	Pipe brake	1	Note(1)
	NTC8453	Pipe brake	1	Note(2)
2	NTC8450	Pipe brake RH	1	, , , , ,
3	NTC5708	Pipe brake LH	1	
4	NRC7874	Hose brake	2	
5	WF110001L	Washer shakeproof	4	
6	CRC1487	Nut	4	
7	NRC9575	Pipe brake RH	1	
8	NRC7799	Pipe brake LH	1	
9	CRC1250L	Pipe clip-single	2	
10	79127	Pipe clip-double	$\bar{3}$	
11	NTC1177	Pipe clip-double	Ĭ	
12	AAU7803	Pipe clip-double	3	
		• •		

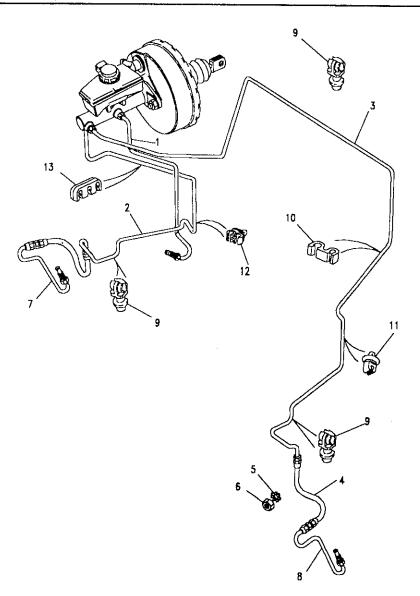
Note(1) Vehicles fitted with G valve Vehicles fitted with connector





497

BRAKES



Model DEFENDER 110 1987 onwards
Page AFHXCA4A

BRAKES - FRONT BRAKE PIPES RHD

III. Part No. Description Qty Remarks

Vehicles with front disc and rear drum brakes

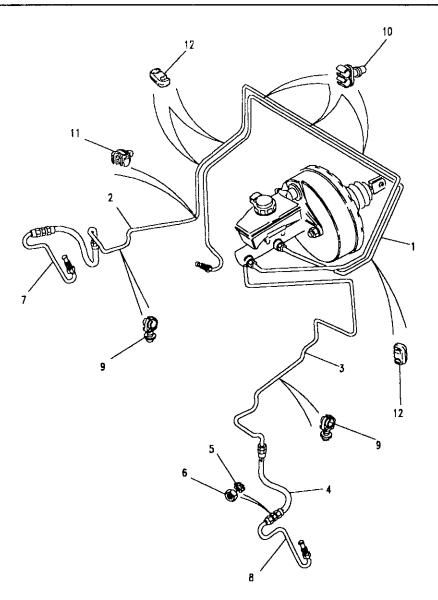
De	fender 130 -	From VIN HA901222 - Upto VI	N 930545
1	NTC8454	Pipe brake	1
2	NTC5711	Pipe brake RH	i
3	NTC5709	Pipe brake LH	1
4	NRC7874	Hose brake	ż
5	WF110001L	Washer shakeproof	4
6	CRC1487	Nut	4
7	NRC9575	Pipe brake RH	1
8	NRC7799	Pipe brake LH	1
9	CRC1250L	Pipe clip single	4
10	NTC1175	Pipe clip double	i 1
11	NTC1176	Pipe clip single	i
12	NTC1177	Pipe clip double	i
13	ADU8846L	Pipe clip triple	1





498

BRAKES



Model DEFENDER 110 1987 onwards
Page AFHXCA5A

BRAKES - FRONT BRAKE PIPES LHD

III. Part No. Description Qty Remarks

Vehicles with front disc and rear drum brakes

L	Jerender 130	- From VIN HASUIZZU - Upto VIN	930545
- 1	NTC8453	Pipe brake	1
2	NTC8450	Pina hraka RH	1

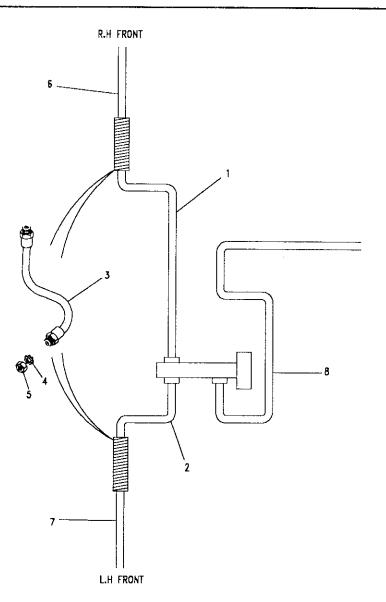
2	NTC8450	Pipe brake RH	1
3	NTC5708	Pipe brake LH	1
4	NRC7874	Hose brake	2
5	WF110001L	Washer shakeproof	4
6	CRC1487	Nut	4
7	NRC9575	Pipe brake RH	1
8	NRC7799	Pipe brake LH	1
9	CRC1250L	Pipe clip single	2
10	79127	Pipe clip double	3
11	NTC1177	Pipe clip double	1
12	AAU7803	Pipe clip double	3
		· •	





499

BRAKES



Model DEFENDER 110 1987 onwards
Page AFHXCA6A

BRAKES - FRONT BRAKE PIPES

III. Part No. Description Qty Remarks

Defender 110 - From VIN LA930435

Defender 130 - From VIN LA930546

With front and rear disc brakes

1	NTC5711	Pipe brake	1	RHS
		-m/cyl to front RH		Note(1)
	ANR3615	Pipe brake RH	1	Note(2)
1	ANR2780	Pipe brake	1	LHS ` ´
		-m/cyl to front RH		
2	NTC9726	Pipe brake	1	RHS
		-m/cyl to front LH	•	11110
2	NTC5708	Pipe brake	1	LHS
	,,,,,,,,,	-m/cyl to front LH	•	LIIO
3	NRC7874	Hose brake	2	
4	WF110001L	Washer shakeproof	4	
5	CRC1487	Nut	4	
6	ANR2946	Pipe brake-caliper RH	1	
7	ANR2947	Pipe brake-caliper LH	i	
8	NTC8454	Pipe brake	i i	RHS
_		-m/cyl to connector	•	HIIO
8	NTC8453	Pipe brake	4	1110
0	14100400		,	LHS
		-m/cyl to connector		

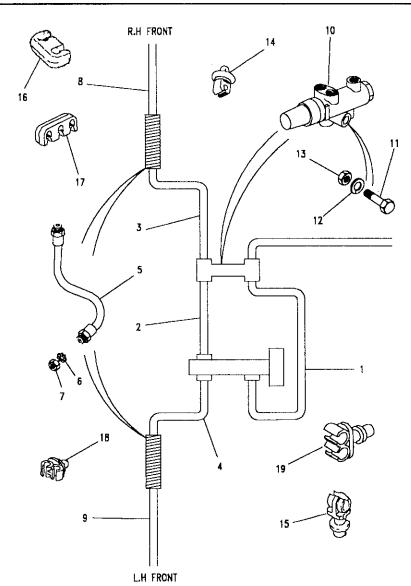
Note(1) Up to LA939975 Note(2) From MA939976





500

BRAKES



Model DEFENDER 110 1987 onwards
Page AFHXCA7A

BRAKES - FRONT BRAKE PIPES

III. Part No. Description Qty Remarks

Defender 110 - From VIN LA930435

With front and rear disc brakes

With Brake Valve 1 NTC7961 RHS Pipe brake -m/cyl to valve rear NTC7962 Pipe brake LHS Note(3) -m/cyl to valve rear LHS Note(4) ANR3770 Pipe brake -m/cyl to valve rear NTC7968 Pipe brake RHS -m/cyl to valve front NTC7970 Pipe brake LHS Note(1) LHS Note(2) ANR3069 Pipe brake -m/cyl to valve front ANR2503 Pipe brake -valve to front RH NTC9726 Pipe brake RHS -m/cyl to front LH NTC5708 Pipe brake LHS -m/cyl to front LH NRC7874 Hosé brake WF110001L Washer shakeproof CRC1487 Nut ANR2946 Pipe brake-caliper RH ANR2947 Pipe brake-caliper LH

 Note(1)
 Up to LA930434

 Note(2)
 From LA930435

 Note(3)
 Up to MA948860

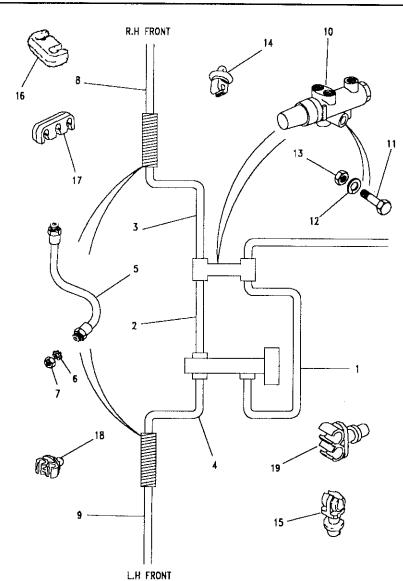
 Note(4)
 From MA948861





501

BRAKES



Model DEFENDER 110 1987 onwards
Page AFHXCA7A

BRAKES - FRONT BRAKE PIPES

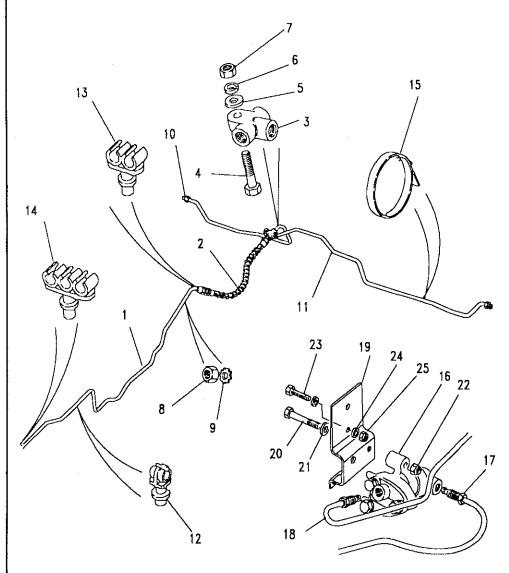
III.	Part No.	Description	Qty	Remarks
10 11 12 13 14 15 16 17 18 19	ANR1415 BH106091L WL106001L NH106041L NTC1176 CRC1250L CRC1250L AAU7803 AAU7803 ADU8846L NTC1177	Valve brake-29PRF43 Bolt Washer spring Nut Clip pipe single Clip pipe single Clip pipe double Clip pipe double Clip pipe triple Clip pipe double	1 1 1 1 1 1 2 2 3 1 1 3	RHS RHS LHS RHS LHS LHS LHS LHS





502

BRAKES



Model DEFENDER 110 1987 onwards

Vehicles with front disc and rear drum brakes

Page AFHXEA1A

III. Part No.

BRAKES - REAR BRAKE PIPES

Up	oto VIN HA901219			
1	NTC1792	Pipe brake	1	
	RRC2479	Pipe brake	1	Defender 130
2	NRC9456	Hose brake	1	
3	NRC4251	Tee piece	1	
4	BH106061L	Bolt '	1	
5	WC106041L	Washer plain	1	
6	WL106041	Washer spring	1	
7	NH106041L	Nut	1	
8	CRC1487	Nut	1	
9	WF110001L	Washer shakeproof	1	
10	NRC7905	Pipe brake RH	1	
11	NRC7906	Pipe brake LH	1	
12	CRC1250	Pipe clip	5	
13	79127	Pipe clip-double	1	
14	AFU1217	Pipe clip-triple	2	
15	11820L	Clip	3	Note(1)
	577873	Clip	3 3	Note(2)
	79004	Screw	3 3	Upto VIN 341764
	SL510031	Screw	3	From VIN 341765
	WC702101L	Washer plain	3	
		,		

Description

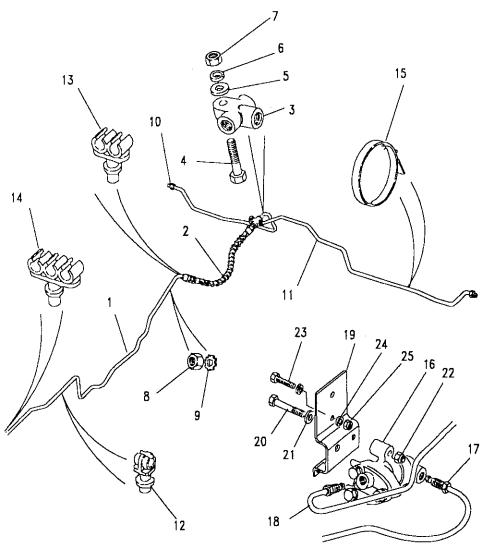
Qty Remarks





503

BRAKES



Model DEFENDER 110 1987 onwards AFHXEA1A Page

BRAKES - REAR BRAKE PIPES

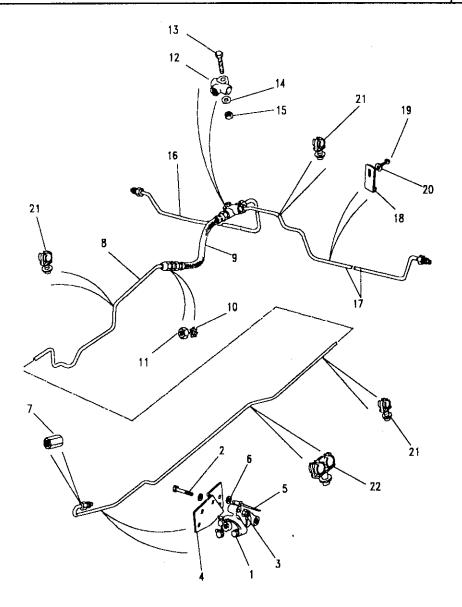
III.	Part No.	Description	Qty	Remarks
17 18 19 20 21 22 23 24	NRC8215 NRC8213 NRC8214 NRC9035 BH108091L WA108051L NY108041L SH106251L WA106041L NY106041L	G valve Pipe brake to G valve Pipe brake from G valve Bracket mounting Bolt Washer plain Nut nyloc Screw Washer plain Nut nyloc	1 1 1 1 1 1 1 1)))Note(3)))))
Not	e(1) e(2) e(3)	Up to axle number 21543061B From axle number 21543062B For use on Hard Top vehicles with extra	seats	in rear





504

BRAKES



Model DEFENDER 110 1987 onwards

Page AFHXEA2A

BRAKES - REAR BRAKE PIPES

III. Part No. Description Qty Remarks

Vehicles with front disc and rear drum brakes

	From VIN HA901220 - Upto	VIN 930434
1 NRC8215	G valve	1)
2 BH108091L	Bolt	1)
3 NY108041L	Nut nyloc	1)Note(1)
4 NRC8897	Bracket mounting	1)
5 RA612207L	Rivet	2) 2)
6 2266L	Washer plain	2)
7 BMK2466	Connector	1 Note(2)
8 NTC8455	Pipe brake	1 Note(1)
NTC8456	Pipe brake	1 Note(2)
9 NRC9456	Hose brake	1
10 WF110001L	Washer shakeproof	1
11 CRC1487	Nut	1
12 NRC4251	Tee piece	1
13 BH106061L	Bolt	1
14 WA106041L	Washer plain	2
15 NH106041L	Nut	1
16 NRC7905	Pipe brake RH	1
17 NTC4578	Pipe brake LH	1
18 577873	Clip	3
19 SL510031	Screw	3
20 WC702101L	Washer plain	3 3 3 6 2
21 CRC1250L	Pipe clip-single	6
22 79127	Pipe clip-double	2

Note(1) Vehicles fitted with G valve Vehicles fitted with connector

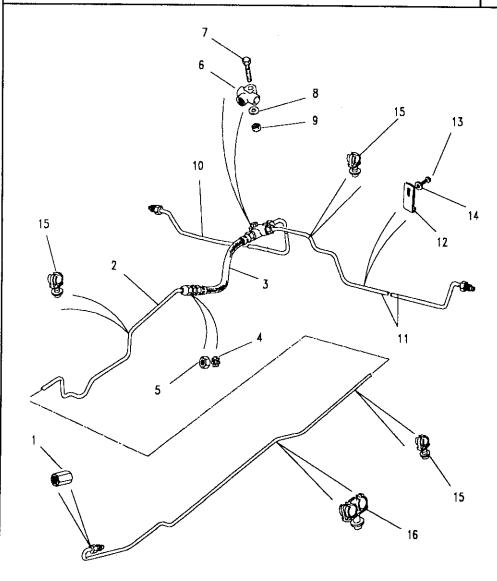




505

III. Part No.

BRAKES



Model DEFENDER 110 1987 onwards
Page AFHXEA3A

BRAKES - REAR BRAKE PIPES

1 2 3 4 5 6 7 8 9 10 11 12 13 14 15	BMK2466 NTC8543 NRC9456 WF110001L CRC1487 NRC4251 BH106061L WA106041L NH106041L NRC7905 NTC4578 577873 SL510031 WC702101L CRC1250L	- From	VIN HA901220 - Upto Connector Pipe brake Hose brake Washer shakeproof Nut Tee piece Bolt Washer plain Nut Pipe brake RH Pipe brake LH Clip Screw Washer plain Pipe clip single	VIN S	1 1 1 1 1 1 1 1 2 1 1 1 1 3 3 3 6	RH stg
	CRC1250L CRC1250L		Pipe clip single		6	RH stg
	79127		Pipe clip single Pipe clip double		2	LH stg

Description

Vehicles with front disc and rear drum brakes

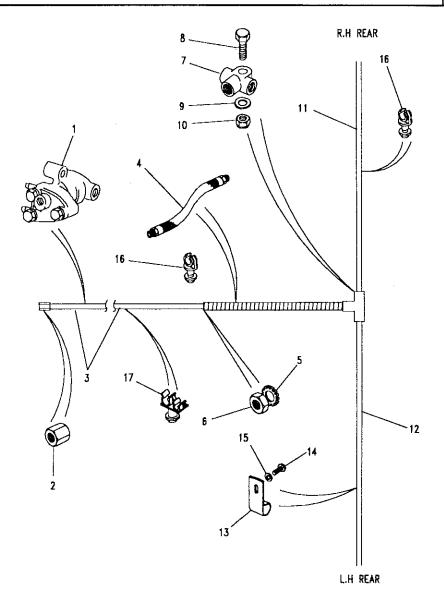
Qty Remarks





506

BRAKES



Model DEFENDER 110 1987 onwards
Page AFHXEA4A

BRAKES - REAR BRAKE PIPES

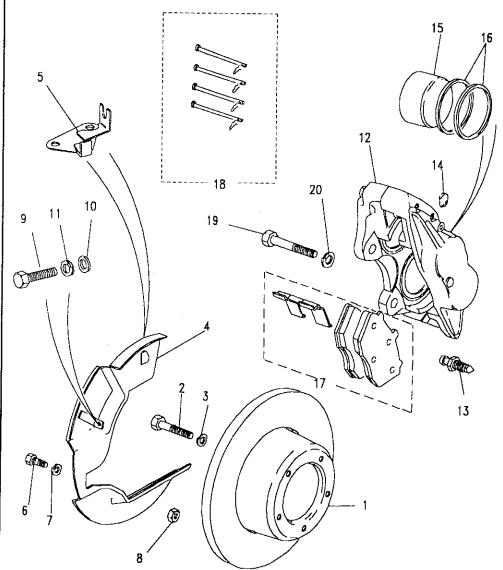
III.	Part No.	Description	Qty	Remarks
Fro	m VIN LA930435 - 11	10, LA930546 - 130		
1	nicles with front and NRC8215 ANR1415	rear disc brakes G valve G valve	1	Upto LA939975 From MA939976
2	ender 110 - Without BMK2466 ANR2777	Brake Valve Connector Pipe brake rear	1	
	ender 110 - With Bra ANR2776	a ke Valve Pipe brake rear	1	
2	ender 130 BMK2466 ANR2778	Connector Pipe brake rear	1	
4 5 6 7 8 9 10 11 12 13 14 15 16	Derivatives NRC9456 WF110001L CRC1487 NRC4251 BH106061L WA106041L NH106041L NTC7964 ANR2779 577873 SL510031 WC702101 CRC1250L 79127	Hose brake Washer shakeproof Nut Tee piece Bolt Washer plain Nut Pipe brake-rear RH Pipe brake-rear LH Clip pipe Screw Washer plain Clip pipe single Clip pipe double	1 1 1 1 1 1 1 1 3 3 3 6 2	





507

BRAKES



Model DEFENDER 110 1987 onwards
Page AFHXGA1A

BRAKES - FRONT BRAKES

III. Part No.

Upto VIN 930434 - 110	, 930545 - 130	* **
Vehicles with front dis 1 FRC7329 2 AFU1180 3 WL110001L 4 FRC6402 FRC6403 5 FRC7202 FRC7201 6 SH106121L 7 WL106001L 8 NH106041L 9 SH106121L 10 WL106001L 11 WA106041L 12 RTC5572 RTC5573 13 RTC1526 14 17H8764L 15 STC201 16 AEU2539 17 RTC5574 18 RTC5001 19 AFU1031 20 WL112001L	c and rear drum brakes Disc brake Bolt Washer spring Mudshield brake RH Mudshield brake LH Bracket retaining-RH Bracket retaining-LH Screw Washer spring Nut Screw Washer spring Washer spring Washer plain Caliper brake RH Caliper brake LH Screw bleed Seal fluid channel Piston caliper Repair kit caliper Brake pad axle set Retention kit Bolt Washer spring	2 10 10 1 1 1 1 2 2 2 2 2 2 2 1 1 2 4 4 2 1 1 2 2 2 2

Description

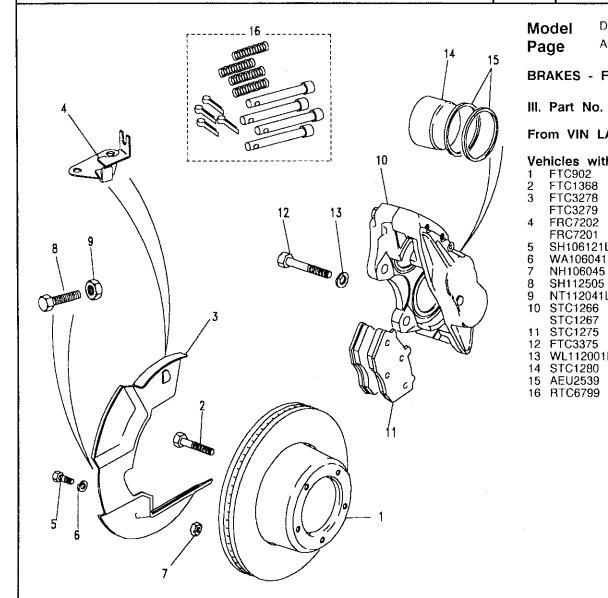
Qty Remarks





508

BRAKES



Model DEFENDER 110 1987 onwards
Page AFHXGA2A

BRAKES - FRONT BRAKES

From VIN LA930435 - 110, LA930546 - 130				
Ve	hicles with front and	rear disc brakes		
1	FTC902	Disc brake vented	2	
2	FTC1368	Special bolt	10	
	FTC3278	Mudshield brake RH	i	
•	FTC3279	Mudshield brake LH	1	
4	FRC7202	Bracket RH	•	
7	FRC7201	Bracket LH	4	
5	SH106121L	Screw	2	
	WA106041L		2	
7			2	
	NH106045	Nut	2	
	SH112505	Screw	2	
-	NT112041L	Nut	2	
10	STC1266	Caliper brake RH	1	
	STC1267	Caliper brake LH	1	
11	STC1275	Brake pad axle set	1	
	FTC3375	Bolt caliper	2	
13	WL112001L	Washer spring	2	
14	STC1280	Kit caliper piston	1	
15	AEU2539	Kit caliper repair	4	
	RTC6799	Kit pad retention	1	
. •		the pass to controll	•	

Description

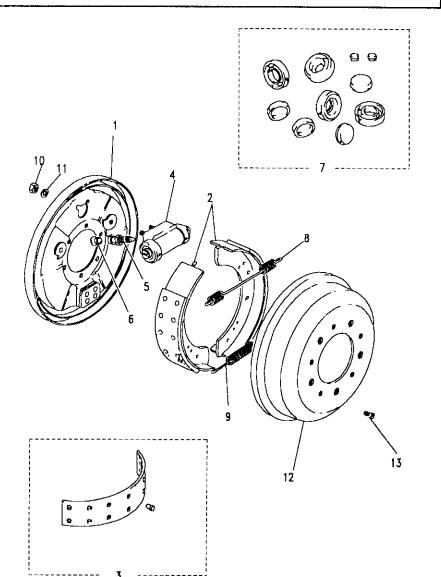
Qty Remarks





509

BRAKES



Model DEFENDER 110 1987 onwards
Page AFHXIA1A

BRAKES - REAR DRUM BRAKES

III. Part No.	Description	Qty	Remarks
Upto VIN 930434 - 110 1 AEU2496 AEU2497 STC361 STC360 2 RTC3418 STC359 3 AEU1880 4 RTC3626 RTC3627 5 608400 6 234957 7 AEU2498 8 548169 9 531893 10 NH605041L 11 WM600051L 12 576973 13 SA108161 RTC3176	Backplate RH Backplate RH Backplate LH Backplate LH Backplate LH Brakeshoe axle set Brakeshoe axle set Linings and rivets set Cylinder wheel RH Cylinder wheel LH Screw bleed Dust cap Repair kit cylinder wheel Spring shoe return Spring shoe return Nut Washer spring Drum brake Screw Adjuster kit brake	1 1 1 1 1 1 1 1 1 2 2 2 2 4 4 2 2 1	Note(1) Note(1) Note(1) Part of RTC3418 Top Bottom

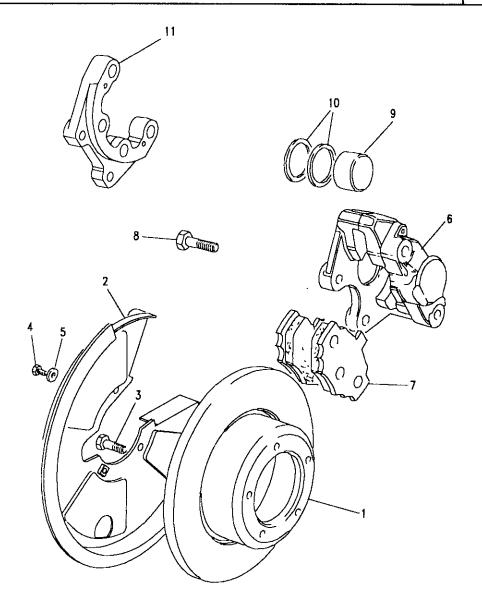
Note(1) For heavy duty axle 24S suffix B - Defender 110 over 3050kg and all Defender 130





510

BRAKES



Model DEFENDER 110 1987 onwards
Page AFHXIA2A

BRAKES - REAR DISC BRAKES

III.	Part No.	Description	Qty Remarks
Fre	om VIN LA930435 -	- 110, LA930546 - 130	
1	FTC3846	Disc brake	2
2	FTC3320	Mudshield RH	1
	FTC3321	Mudshield LH	1
	FTC3299	Mounting Bracket	1
3	FTC1368	Bolt M10	10
	FS106201L	Screw	6
5	2215L	Washer plain	6
6	STC1268	Caliper brake RH	1
	STC1269	Caliper brake LH	1
7	STC1601	Brake pad kit axle set	1
8	FTC1967	Bolt brake caliper	4
	STC1281	Kit caliper piston	1
10	STC1270	Kit caliper repair	1
	FTC3306	Bracket mounting caliper	2

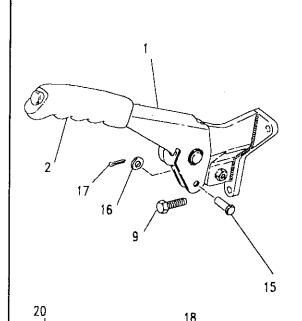


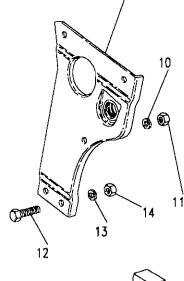


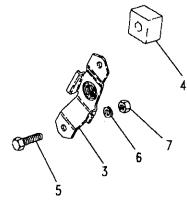
21

511

BRAKES







Model DEFENDER 110 1987 onwards
Page AFHXMA1A

BRAKES - HANDBRAKE LEVER

Ш.	Part No.	Description	Qty	Remarks	
1	NTC1557 NRC9115 ANR3692 ANR3693 WA110061 NH110041 FN110041L NRC2744	Handbrake assembly-RHS Handbrake assembly-LHS Handbrake assembly-RHS Handbrake assembly-LHS Washer-Plain Nut M10 Nut M10 flanged Grip handbrake	1 1 1 1 1 1 1		25 25
4 3 4 5 6 7	Cylinder also V8 from NRC7984 NRC6795 FS108251L WL108001L FN108041L	VIN 455962 Plate abutment Seal Screw Washer spring Nut	1 1 2 2 2		

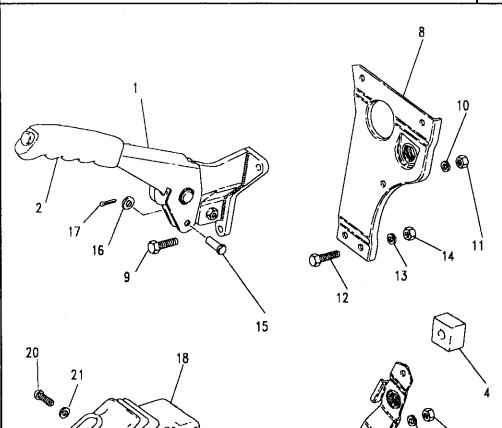
Note(1) Up to LA935629 Note(2) From LA935630





512

BRAKES



Model DEFENDER 110 1987 onwards
Page AFHXMA1A

BRAKES - HANDBRAKE LEVER

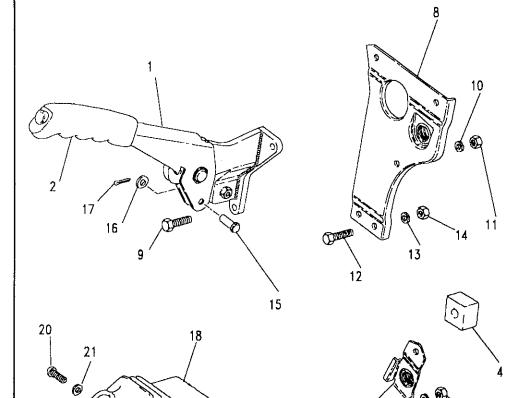
III.	Part No.	Description	Qty Remarks
9 10 11 12 13	upto VIN 455961 NTC1224 NRC6653 FS108251L WL108001L FN108041L FS108251L WL108001L FN108041L	Stiffener heelboard-RHS Stiffener heelboard-LHS Screw Washer spring Nut Screw Washer spring Nut	1 1 2 2 2 2 3 3





513

BRAKES



Model DEFENDER 110 1987 onwards Page AFHXMA1A

BRAKES - HANDBRAKE LEVER

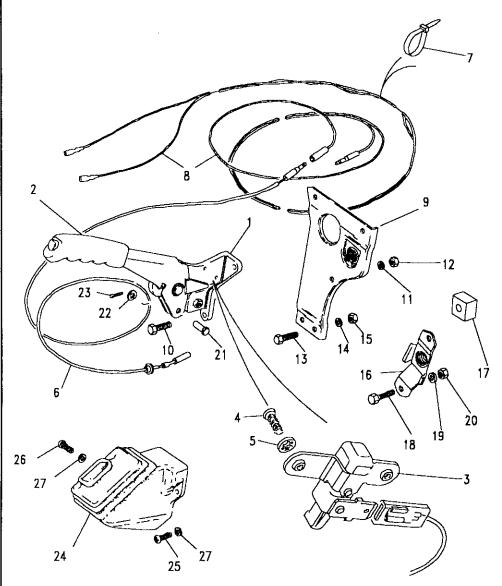
III. Part No.	Description	Qty	Remarks
15 PC108291L 16 WA108051L 17 PS104127L 18 MRC9570 MRC9571 19 AR608041L 20 SE105201L 21 WA105001L 19 AFU1897LDE 20 MWC3136	Pin clevis Washer plain Pin split Cover handbrake Cover handbrake Screw Screw Washer plain Drive fastener Snapsac	1 1 1 1 2 1 3) 2	RHS LHS Note(1)))Note(2)
Note(1) Up to LA935 Note(2) From LA935 20 AFU1897LDE 21 MWC3136		1	





514

BRAKES



Model DEFENDER 110 1987 onwards
Page AFHXMA2A

BRAKES - HANDBRAKE LEVER - AUSTRALIA

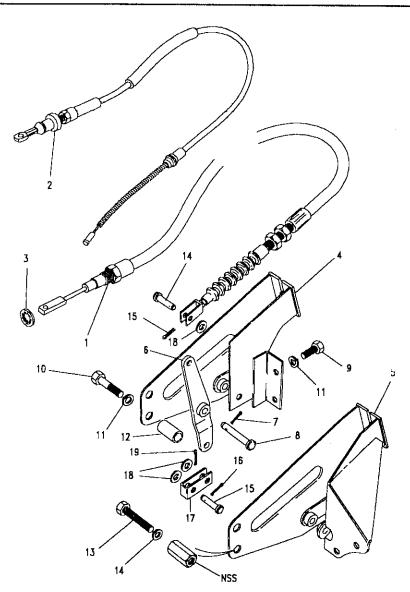
III. Part No.	Description	Qty Remarks
1 NTC1563	Handbrake assembly	1
2 NRC2744	Grip handbrake	1
3 ADU2888L	Switch handbrake	1
4 SE104124L	Screw	2
5 WF104001L	Washer shakeproof	2
6 PHC4442	Lead	1
7 DRC1538	Cable tie	4
8 PRC3353	Cable assembly	1
Upto VIN 455961		
9 NTC1224	Stiffener heelboard	1
10 FS108251L	Screw	
11 WL108001L	Washer spring	2
12 FN108041L	Nut	2 2 2 3 3
13 FS10825L	Screw	3
14 WL108001L	Washer spring	3
15 FN10804L	Nut	3
From VIN 455962		
16 NRC7984	Plate abutment	1
17 NRC6795	Seal	1
18 FS108251L	Screw	į.
19 WL108001L	Washer spring	2 2 2 1
20 FN108041L	Nut	2
21 PC108291L	Pin clevis	1
22 WA108051L	Washer plain	
23 PS104127L	Pin split	1 1
24 MRC9570	Cover handbrake	1
25 AR608041L	Screw	1 2 1
26 SE105201L	Screw	1
27 WA105001L	Washer plain	3





515

BRAKES



DEFENDER 110 1987 onwards Model Page **AFHXMA3A**

BRAKES - HANDBRAKE CABLE

Ш.	Part No.		Description	Qty	Remarks
1 2 3	NTC3480 STC1530 WF116001L		Cable handbrake Cable handbrake Washer shakeproof	1 1 1	Note(1) Note(2)
4	Cylinder NRC8059 NTC1643		Carrier Carrier	1 1	Upto VIN HA901219 From VIN HA901220
V8 5 6 7 8	NTC1643 NRC7044 PS104161 NRC5104		Carrier Lever Pin split Pin	1 1 1 1	
9 10 11	Cylinder up FS108251L BH108091L WL108001L NRC7124	oto VIN HAS	901219 Screw-to housing Bolt-to housing Washer spring Spacer	2 2 4 2	
	te(1)	Up to 20D29			

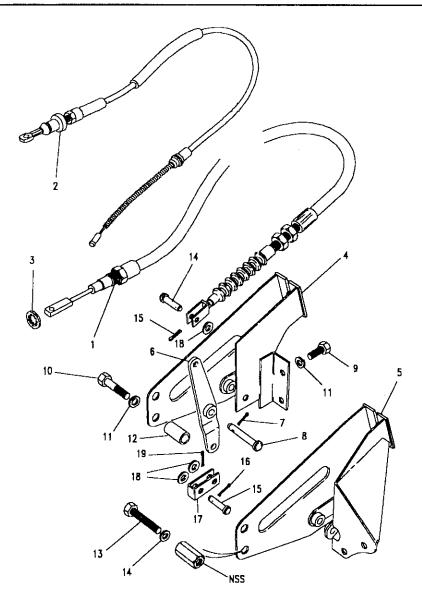
Note(2) From 20D290864E





516

BRAKES



Model DEFENDER 110 1987 onwards
Page AFHXMA3A

BRAKES - HANDBRAKE CABLE

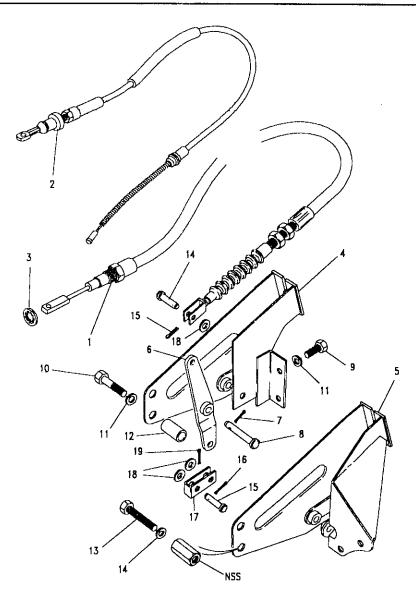
III.	Part No.	Description	Qty Remarks
V8	also 4 Cylinder from	1 VIN HA901220	
	SH606061L	Screw-to pillar	2
14	WM600061L	Washer spring	2
15	PC108291L	Pin clevis	1
16	PS104127L	Pin split	1
17	NRC7648	Clevis	1
18	WA108051L	Washer plain	2
19	PS104127L	Pin split	2





517

BRAKES



Model DEFENDER 110 1987 onwards Page AFHXMA3A

BRAKES - HANDBRAKE CABLE

III. Part No.	Description	Qty Remarks
Upto VIN 455961 NRC9461 AFU1350 AEU1446 SE105161 WL105001L NH105041	Clip anti rattle RHS Monobolt-RHS Clip anti rattle LHS Screw LHS Washer spring LHS Nut LHS	1 1 1 1 1
From VIN 455962 AEU1446 78248	Clip Rivet	1 1





518

FUEL SYSTEM AND AIR CLEANER

MASTER INDEX

GROUP J

INTRODUCTION PAGES	PAGES 1 - 7	FUEL SYSTEM AND AIR CLEANER	
ALPHABETICAL INDEX	8 - 16		
ENGINE	17 - 66	FUEL SYSTEM AND AIR CLEANER MAIN FUEL TANK EXTRA FUEL TANK - PICK UP EXTRA FUEL TANK - STATION WAGON FUEL FILLER - REAR AND SIDE TANK SEPARATOR & FILTER - 4 CYL PETROL FILTER AND PIPES - V8 PETROL REAR PIPES - SINGLE TANK - PETROL TWIN TANKS-PETROL-4 CYL AND V8 PIPES, SOLENOID-TWIN TANKS-PETROL PIPES - DIESEL AND DIESEL TURBO PIPES - 200TDI - FROM VIN HA455646 PIPES - DIESEL - WITHOUT SEDIMENTOR PIPES - DIESEL - WITH - SEDIMENTOR PIPES - DIESEL - WITH SEDIMENTOR FUEL PIPES - 300TDI	
ENGINE	67 - 119	MAIN FILE! TANK	520 - 521
ENGINE	120 - 166	EXTRA FUEL TANK - PICK UP	522 - 523
ENGINE	167 - 209	EXTRA FUEL TANK - STATION WAGON	524 - 525
	210 - 245	FUEL FILLER - REAR AND SIDE TANK	526 - 527
ENGINE ENGINE	210 - 243 246 - 299	SEPARATOR & FILTER - 4 CYL PETROL	528 - 529
GEARBOX	246 - 299 300 - 326	FILTER AND PIPES - V8 PETROL	530
*		REAR PIPES - SINGLE TANK - PETROL	531
GEARBOX	327 - 344	TWIN TANKS-PETROL-4 CYL AND V8	532
GEARBOX	345 - 359	PIPES, SOLENOID-TWIN TANKS-PETROL	533
TRANSFER BOX	360 - 378	PIPES - DIESEL AND DIESEL TURBO	534
TRANSFER BOX	379 - 397	PIPES - 2001DI - PHOM VIN HA455646	535
AXLES AND SUSPENSION	398 - 444	PIPES - DIESEL - WITH SEDIMENTOR	536 - 539 540
STEERING STEERING STEERING	445 - 471	PIPES - DIESEL - WITH SEDIMENTOR	541 - 542
VEHICLE AND ENGINE CONTROLS	472 - 486	PIPES - DIESEL - WITH SEDIMENTOR FUEL PIPES - 300TDI TAPS - DUAL TANKS OPTION - DIESEL FILTER - DIESEL AND DIESEL TURBO FILTER - 200TDI FILTER - 300TDI SEDIMENTORS - OPTIONAL - DIESEL AIR CLEANER - 4 CYLINDER PETROL AIR CLEANER - V8 PETROL AIR INLETS V8 STROMBERG CARBS NON DETOXED	543
BRAKES	487 - 517	TAPS - DUAL TANKS OPTION - DIESEL	544 - 545
FUEL SYSTEM AND AIR CLEANER	518 - 579	FILTER - DIESEL AND DIESEL TURBO	546
EXHAUST SYSTEM	580 - 593	FILTER - 200TDI	547
COOLING/HEATING	594 - 637	FILTER - 300TDI	548
COOLING/HEATING	638 - 641	SEDIMENTORS - OPTIONAL - DIESEL	549
COOLING/HEATING	642 - 649	AIR CLEANER - 4 CYLINDER PETROL	550
COOLING/HEATING	650 - 655	AIR CLEANER - V8 PETROL	551 - 552
COOLING/HEATING	656 - 666	AIR INLETS V8 STRUMBERG CARBS NON DETOXED	553
BODY ELECTRICAL	667 - 740	AIR INLETS V8 SU CARBS NON DETOXED AIR TEMPERATURE CONTROL	554
BODY AND CHASSIS	741 - 909	AID CLEANED - DIEGEL MATHRALLY AGRIDATED	555 - 558 559 - 560
INTERIOR TRIM	910 - 955	AIR CLEANER - DIESEL TURRO	561 - 562
SEATS	956 - 1036	AIR CLEANER - 200TDI	563
STOWAGE	1037 - 1046	AIR CLEANER - 300TDI	564 - 565
ACCESSORIES - PAINTS	1047 - 1074	AIR INTAKE - DIESEL TURBO & 200TDI	566
NUMERICAL INDEX	1076 - 1151	AIR INTAKE - 300TDI	567
		RAISED AIR CLEANER - 4 CYLINDER	568
		RAISED AIR CLEANER - 200TDI	569
		AIR TEMPERATURE CONTROL AIR CLEANER - DIESEL NATURALLY ASPIRATED AIR CLEANER - 200TDI AIR CLEANER - 300TDI AIR INTAKE - DIESEL TURBO & 200TDI AIR INTAKE - 300TDI RAISED AIR CLEANER - 4 CYLINDER RAISED AIR CLEANER - 200TDI EVAPORATIVE LOSS - 48 PETROL EVAPORATIVE LOSS - 48 PETROL	570
		EVALUATIVE ECOO TO LETTICE	311 312
		EVAPORATIVE LOSS - HCPU - SINGLE FUEL TANK EVAP LOSS - STATION WAGON - SINGLE FUEL TANK	573 574
		EVAP LOSS - STATION WAGON - SINGLE FUEL TANK EVAP LOSS - STATION WAGON - SINGLE TANK	574 575
		EVAL E000 - STATION WAGON - SHALL TANK	9/9



LAND--ROVER

DEFENDER 110 1987 onwards

519

FUEL SYSTEM AND AIR CLEANER

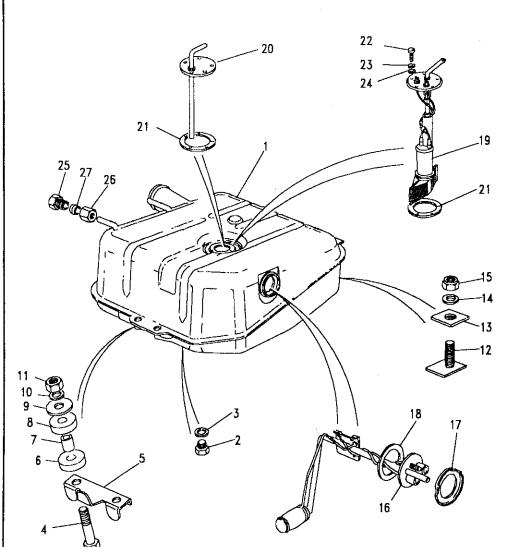
EVAPORATIVE LOSS - HCPU	57 6
EVAP LOSS - REGULAR AND STATION WAGON	577
EVAPORATIVE LOSS - DEFENDER 130	578
EVAP LOSS SINGLE FUEL TANK - DEFENDER 130	579





520

FUEL SYSTEM AND AIR CLEANER



Model DEFENDER 110 1987 onwards
Page AFJXAA1A

FUEL SYSTEM - MAIN FUEL TANK

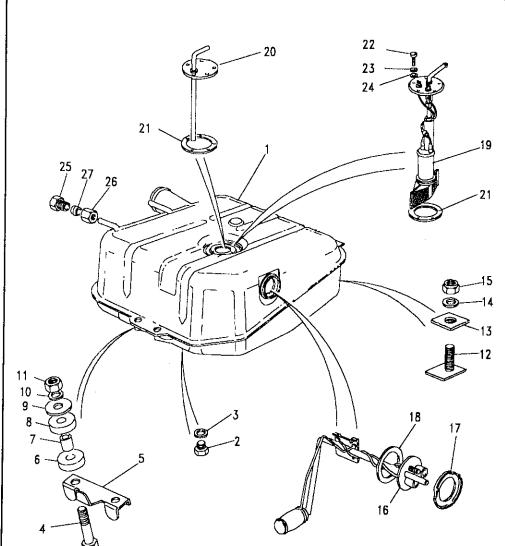
ty Remarks
18 gallon





521

FUEL SYSTEM AND AIR CLEANER



Model DEFENDER 110 1987 onwards
Page AFJXAA1A

FUEL SYSTEM - MAIN FUEL TANK

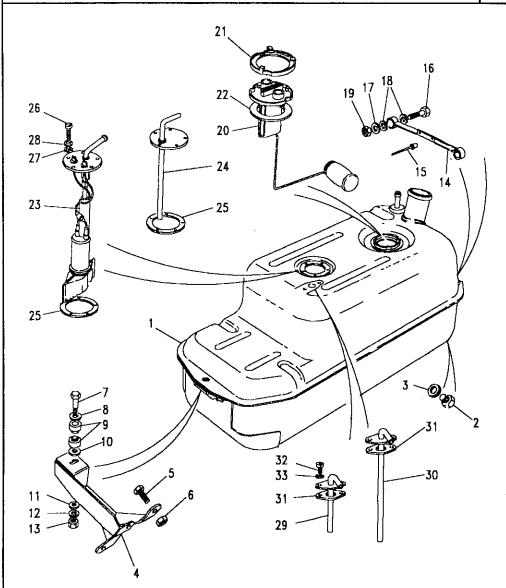
III. Part No.	Description	Qty	Remarks
16 PRC8707 STC1482 AMR1496 PRC8463	Fuel level unit - Petro Fuel level unit - Petro Fuel level unit -pre wired Fuel level unit		Note(1&2) Note(1&3) Petrol From JA915412 Diesel Upto JA915357
AMR1495 17 ARA1501L 18 519965 19 PRC7020 RTC6545 20 NTC2156 21 PRC5852 22 SE105121L 23 WL105001L 24 WA105001L 25 NTC1612 26 NRC9770 27 NRC9771	Fuel level unit -pre wired Ring locking Ring sealing Pump fuel Connector Pipe fuel return Ring sealing Screw Washer spring Washer plain Plug Nut union Olive	1 1 5 5 5 1	Petrol Petrol Upto VIN 345560 only Diesel Diesel Diesel Diesel Diesel
Note(1)	Up to JA915411		
Note(2)	Without low fuel warning light.		
Note(3)	With low fuel warning light.		





522

FUEL SYSTEM AND AIR CLEANER



Model DEFENDER 110 1987 onwards
Page AFJXAA2A

FUEL SYSTEM - EXTRA FUEL TANK - PICK UP

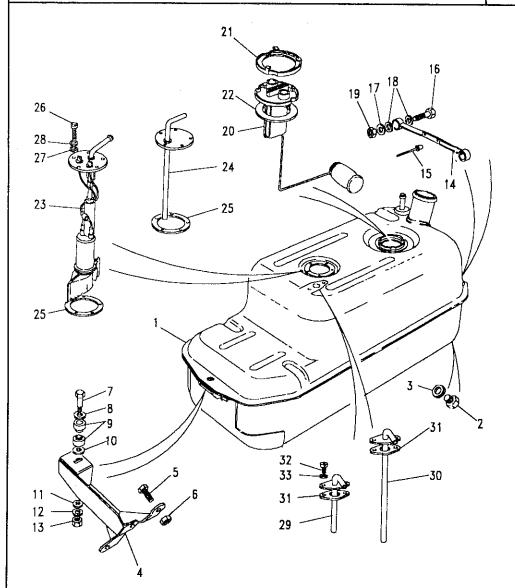
III. Part No.	Description	Qty Remarks
1 NTC2089 2 NRC62 3 243958	Tank fuel Plug drain Washer	1 15 gallon 1 1
Front fixings 4 NRC9474 5 FS108251L 6 NY108041L 7 NRC4765 8 2265L 9 90508545 10 WP185L 11 WA108051L 12 WL108001L 13 FN108041L	Mounting Plate Bolt Nut Bolt Washer plain Bush rubber Washer plain Washer plain Washer spring Nut	1 3 3 1 1 2 1 1 1
Rear fixings 14 NRC6526 15 RA608177L 16 SH108351L 17 WL108001L 18 WC108051L 19 FN108041L	Spacer Rivet Bolt Washer spring Washer plain Nut	1 2 2 2 2 4 2





523

FUEL SYSTEM AND AIR CLEANER



Model DEFENDER 110 1987 onwards
Page AFJXAA2A

FUEL SYSTEM - EXTRA FUEL TANK - PICK UP

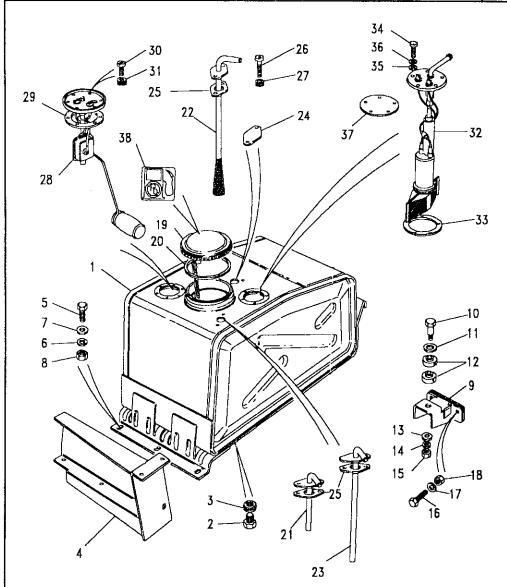
111.	Part No.	Description	Qty	Remarks
20 21	PRC8708 ARA1501L	Fuel level unit	1	
22	ARA1502L	Ring locking Ring sealing	1	
23	PRC7018 RTC6545	Pump fuel Connector	1	Petrol upto
		Elbow and pipe	1	VIN 347499 only Diesel
	PRC5852 SE105121L	Ring sealing Screw	1 5	
27 28	WL105001L WA105001L	Washer spring Washer plain	5 5	
	NRC9543 NRC9562	Pipe fuel return Pipe fuel return	1	Petrol Diesel
31	2678 3 7 ESR3277	Washer joint Washer joint	1	Upto MA948143
	3890	Screw	2	From MA948144
33	3101	Washer plain	2	





524

FUEL SYSTEM AND AIR CLEANER



Model DEFENDER 110 1987 onwards
Page AFJXAA3A

FUEL SYSTEM - EXTRA FUEL TANK - STATION WAGON

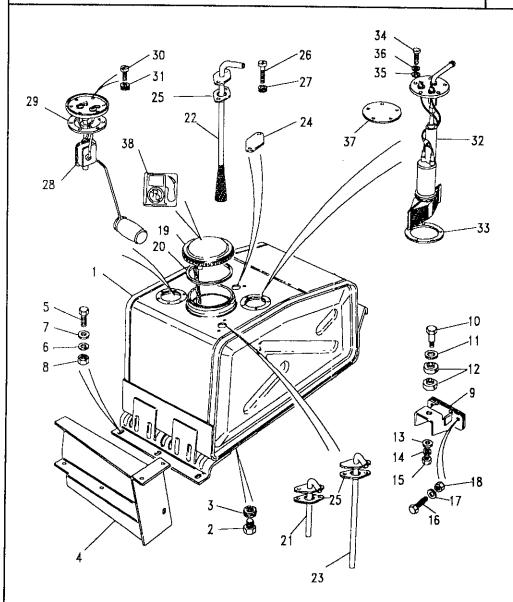
III.	Part No.	Description	Qty	Remarks
1 2 3 4	NTC2110 NRC62 243958 NRC9138	Tank fuel Plug drain Washer Bracket mounting-front	1 1 1 1	10 gallon Upto VIN 346179
5 6	NTC5351 ent fixings FS108251L WL108001L WA108051L FN108041L NRC6558	Bolt Washer spring Washer plain Nut Bracket mounting-rear	3 3 3 1	From VIN 346180
10 11 12 13 14 15 16	ar fixings NRC4765 2265L 90508545 WC108051L WL108001L FN108041L FS108251L WL108001L FN108041L	Bolt Washer plain Bush rubber Washer plain Washer spring Nut Bolt Washer spring Nut	1 1 2 1 1 1 2 2 2	





525

FUEL SYSTEM AND AIR CLEANER



Model DEFENDER 110 1987 onwards
Page AFJXAA3A

FUEL SYSTEM - EXTRA FUEL TANK - STATION WAGON

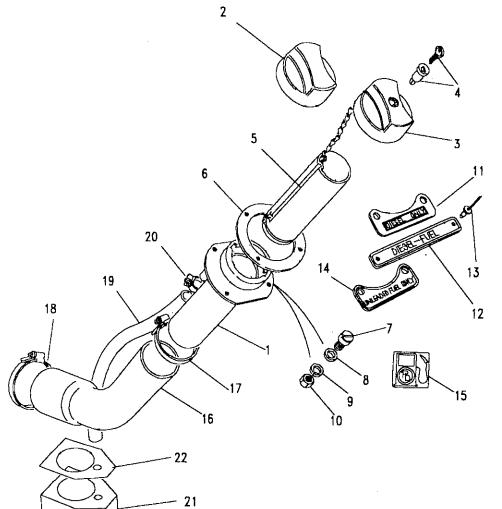
III.	Part No.	Description	Qty	Remarks
21 22 23 24 25 26 27 28 29 30 31	569006 NTC3391 NRC6836 NRC9543 NRC5414 NRC9678 NTC2334 267837 3972 3101 PRC3098 RTC1148 3890 3101 PRC7019 RTC6545	Cap fuel filler Cap fuel filler Washer sealing Pipe fuel return Pipe fuel feed Pipe fuel return Plate blanking Washer joint Screw Washer spring Fuel level unit Washer Screw Washer spring Pump fuel	1 1 1 1 1 1 1 1 1 1 1 1 1 6 6 1	Non vented Petrol Diesel Diesel Petrol
34 35 36 37	PRC5852 SE105121L WL105001L WA105001L NTC2333 NTC7503	Connector Ring sealing Screw Washer spring Washer plain Plate blanking Label unleaded fuel	1 5 5 5 1 1	Petrol Upto VIN 345761 only Petrol Petrol Petrol Diesel 4 Cylinder From VIN 441401 V8 From VIN 441412





526

FUEL SYSTEM AND AIR CLEANER



Model DEFENDER 110 1987 onwards
Page AFJXCA1A

FUEL SYSTEM - FUEL FILLER - REAR AND SIDE TANK

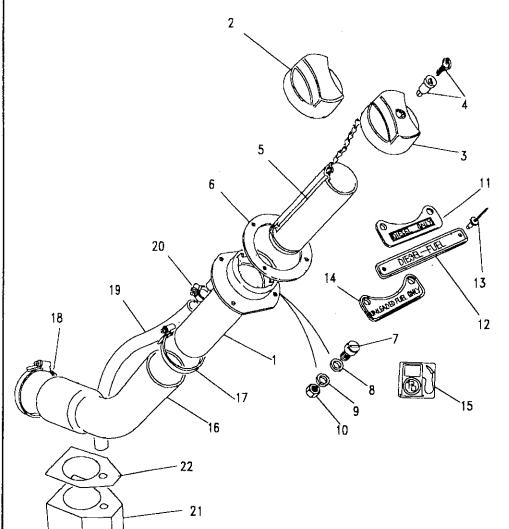
III.	Part No.	Description	Qty	Remarks
1	NTC2676 NTC2690	Filler fuel	1	Unloaded
2	NTC2090 NTC2757	Cap fuel filler	1	Unleaded Non locking- vented 2 lug black
3	RTC4740	Cap fuel filler	1	Locking-vented 2 lug black
	RTC4741	Cap fuel filler	1	Locking- non vented 2 lug grey
4	RTC3022	Barrel lock and keys	1	3 3 - 7
5	NTC2655	Extension tube	1	
6	NTC2229	Seal	1	Upto VIN JA910669
	ESR1650	Seal	1	From VIN JA910670
7	77941	Screw	4	
_	WC702101	Washer plain	4	
-	WL700101	Washer spring	4	
	RTC608	Nut	4	
11	502951	Label	1	
	MTC4320	Label	1	HCPU
	RU612503	Rivet	2	HCPU
14	NTC2914	Label unleaded fuel	1	4 Cylinder Upto VIN 441400 V8
15	NTC7503	Label unleaded fuel	1	Upto VIN 441411 4 Cylinder From VIN 441401 V8 From VIN 441412





527

FUEL SYSTEM AND AIR CLEANER



Model DEFENDER 110 1987 onwards
Page AFJXCA1A

FUEL SYSTEM - FUEL FILLER - REAR AND SIDE TANK

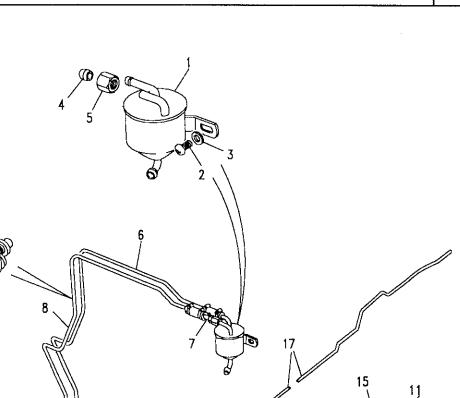
III.	Part No.	Description	Qty	Remarks
	fender 110 NTC2337 NTC2699	Hose fuel filler Hose fuel filler	1	Main tank Side tank
	fender 130 RRC2593	Hose fuel filler	1	Main tank-HCPU Upto 25-9-88
	RRC4418	Hose fuel filler	1	Main tank-HCPU From 26-9-88
	594753 594753 STC128 ESR1287 543767	Clip hose Clip hose Clip hose Hose breather Hose breather	2 1 1 1	Main tank Side tank Side tank Main tank Main tank HCPU
20 21 22	543765 572839 504233 504673	Hose breather Clip hose Seal-filler pipe Joint washer-filler pipe	1 2 1 2	Side tank Side Tank Side Tank





528

FUEL SYSTEM AND AIR CLEANER



Model DEFENDER 110 1987 onwards

Page AFJXEA1A

FUEL SYSTEM - SEPARATOR & FILTER - 4 CYL PETROL

	III.	Part No.	Description	Qty	Remarks
	1	NRC9772 AB614061L	Separator vapour Screw	1 2	
	3	WJ106001L	Washer	2	
	4	NRC9771 NRC9771	Olive Olive	1 2	Upto VIN 296311 From VIN 296312
	5	NRC9770	Nut union	1	Upto VIN 296311
		NRC9770	Nut union	2	From VIN 296312
		NTC2069	Pipe fuel feed -filter to hose	1	Upto VIN 296311
,	6	NTC2224	Pipe fuel feed -hose to vap separator	1	Upto VIN 296311
		NTC3866	Pipe fuel feed -filter to vap separator	1	From VIN 296312
	7	NTC2223	Restrictor	1	Upto VIN 296311
	De	fender 110			
	8	NTC2073	Pipe fuel spill -vap separator to hose	1	Upto VIN 296311
		NTC3867	Pipe fuel-spill	1	From VIN 296312
	De	fender 130			
	8	RRC2486	Pipe fuel-spill	1	
	9 10	NTC2876 CN100168L NTC2876 CN100168L	Hose Clip hose Hose Clip hose	4 8 2 4	Upto VIN 296311 Upto VIN 296311 From VIN 296312 From VIN 296312





529

FUEL SYSTEM AND AIR CLEANER



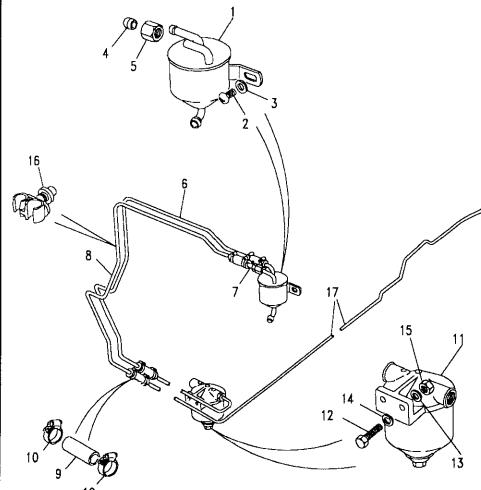
Model DEFENDER 110 1987 onwards

Page AFJXEA1A

FUEL SYSTEM - SEPARATOR & FILTER - 4 CYL PETROL

III.	Part No.	Description	Qty	Remarks
12 13 14 15 16	NRC9786 JS660L FS106201L WA106041L WL106001L NH106041L 79158 NRC5415 NTC2072	Filter fuel Element Flange screw Washer plain Washer spring Nut Pipe clip-double Pipe spill	1 1 2 2 2 2 2 4 4	Upto VIN 296311 From VIN 296312

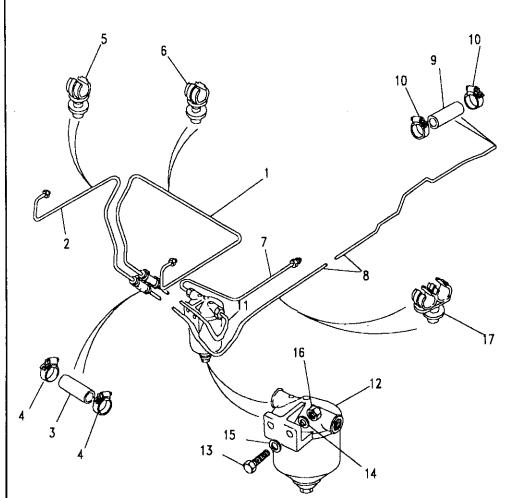






530

FUEL SYSTEM AND AIR CLEANER



Model DEFENDER 110 1987 onwards
Page AFJXEA2A

FUEL SYSTEM - FILTER AND PIPES - V8 PETROL

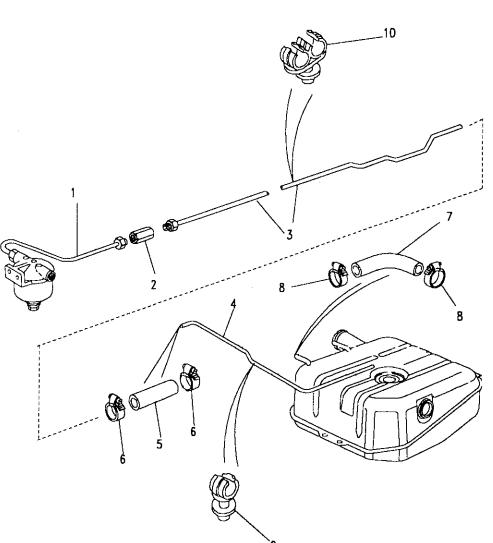
III. Part No.	Description	Qty	Remarks
1 NTC3692	Pipe fuel-feed	1	
Defender 110 2 NTC2122	Pipe fuel-spill	1	
Defender 130 2 RRC2488 RRC6149	Pipe fuel-spill Pipe fuel-spill	1	Upto 25-9-88 With SU Carbs From 26-9-88
3 NTC2876 4 CN100168L 5 79122 6 79121 7 NTC2224 8 NTC2072 9 NTC2876 10 CN100168L 11 NTC2069 12 NRC9786 JS660L 13 FS106201L 14 WA106041L 15 WL106001L 16 NH106041 17 79158	Hose Clip hose Pipe clip Pipe clip Pipe fuel-feed Pipe fuel spill Hose Clip hose Pipe fuel-feed Filter fuel Element Flange screw Washer plain Washer spring Nut Pipe clip-double	2 2 1 3 1 1 2 4 1 1 1 2 2 2 2 4 4	





531

FUEL SYSTEM AND AIR CLEANER



Model DEFENDER 110 1987 onwards
Page AFJXEA3A

FUEL SYSTEM - REAR PIPES - SINGLE TANK - PETROL

11	I. Part No.	Description	Qty	Remarks
1 2	NTC2225 NTC2227	Pipe fuel-feed Connector	1	
D 3	Pefender 110 NTC2263	Pipe fuel-feed	1	
D	efender 130 RRC2487	Pipe fuel-feed	1	V8
	RRC6150	Pipe fuel-feed	1	Upto 25-9-88 V8 SU Carbs From 25-9-88
4 5 6 7 8 9	NTC6750 NRC9771 NRC9770 NTC2876 CN100168L ETC5340	Pipe fuel-feed Olive Nut union Hose Clip hose Hose	1 1 1 1 2	Includes valve
1(1: 12	79122	Clip hose Pipe clip-single Pipe clip-double	2 4 6	





532

FUEL SYSTEM AND AIR CLEANER

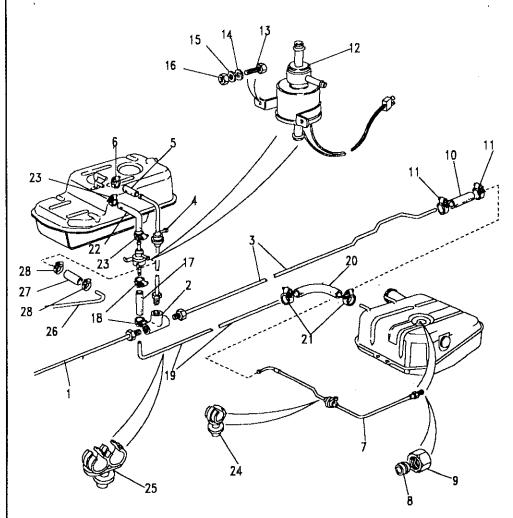
Model Page

DEFENDER 110 1987 onwards

AFJXEA4A

FUEL SYSTEM - TWIN TANKS-PETROL-4 CYL AND V8

III.	Part No.	Description	Qty	Remarks
1	NTC2225	Pipe fuel-feed	1	
2	NTC2093	Tee piece	1	
3	NTC2263	Pipe fuel-feed	1	
4	NTC6752	Pipe fuel-feed	1	Non Station Wagon Includes valve
	NTC6751	Pipe fuel-feed	1	Station Wagon Includes valve
5	NTC2876	Hose	1	
6	CN100168L	Clip hose	2	
7	NTC6750	Pipe fuel-feed	1	Includes valve
8	NRC9771	Olive	1	
9	NRC9770	Nut union	1	
10	NTC2876	Hose	2	
11	CN100168L	Clip hose	4	







533

FUEL SYSTEM AND AIR CLEANER

Model

DEFENDER 110 1987 onwards

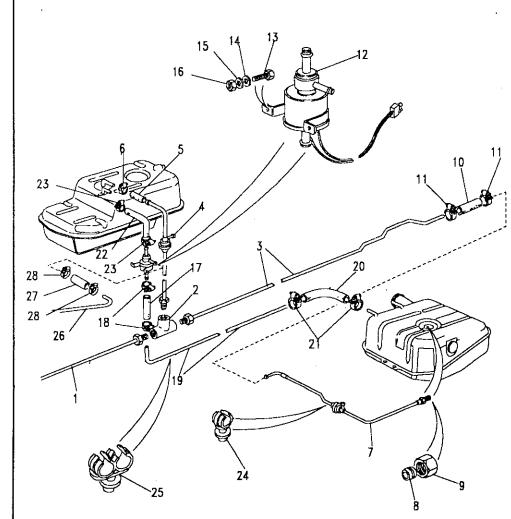
Page

AFJXEA4A



III. Part No.	Description	Qty	Remarks
12 PRC5543 13 SH104201L 14 WA104001L 15 WL104001L 16 NH104041L 17 NTC2876 18 CN100168L	Solenoid Screw Washer plain Washer spring Nut Hose Clip hose	1 2 2 2 2 1 2	
Defender 110 19 NTC2099	Pipe fuel-spill	1	
Defender 130 19 RRC6716	Pipe fuel-spill	1	From October 1989
20 ETC5340 21 CN100168L 22 NTC2097 23 CN100168L 24 79122 25 79158 26 NTC2096 27 NTC2876 28 CN100168L	Hose Clip hose Hose Clip hose Pipe clip Pipe clip-double Pipe fuel-spill Hose Clip hose	1 2 1 2 4 6 1 1 2	







534

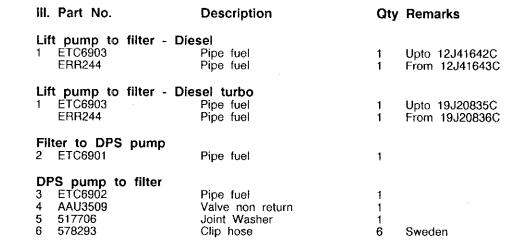
FUEL SYSTEM AND AIR CLEANER

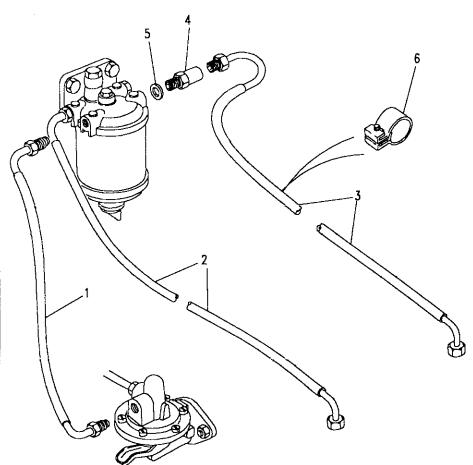
Model

DEFENDER 110 1987 onwards

Page AFJXEC1A

FUEL SYSTEM - PIPES - DIESEL AND DIESEL TURBO



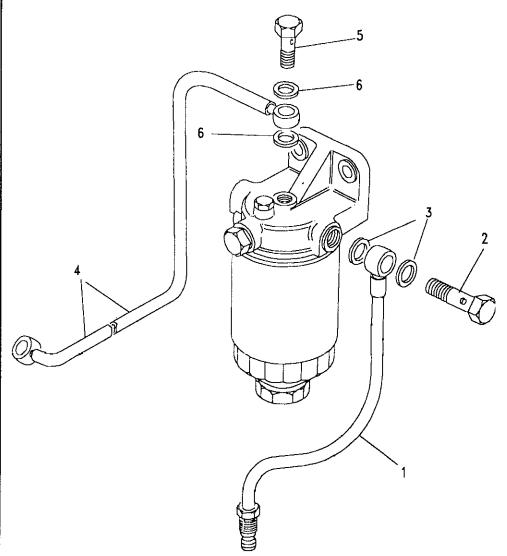






535

FUEL SYSTEM AND AIR CLEANER



Model DEFENDER 110 1987 onwards
Page AFJXEC2A

FUEL SYSTEM - PIPES - 200TDI - FROM VIN HA455646

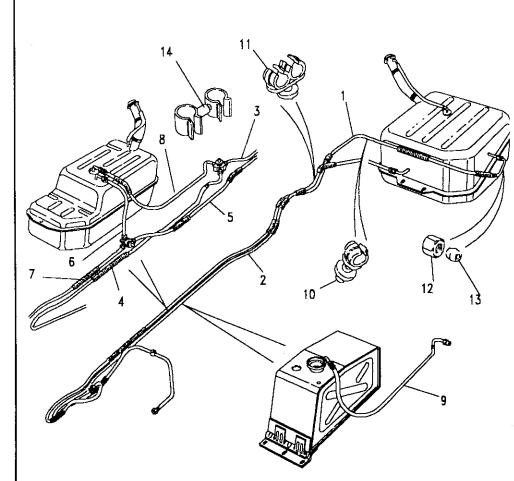
III. Part No.	Description	Qty Remarks
Lift pump to filter 1 ESR394 2 NTC3346 3 ESR354	Pipe fuel Bolt banjo Washer copper	1 2 4
Filter to fuel injection 4 ESR395 5 NTC3346 6 ESR354	on pump Pipe fuel Bolt banjo Washer copper	1 1 2





536

FUEL SYSTEM AND AIR CLEANER



Model DEFENDER 110 1987 onwards
Page AFJXEC3A

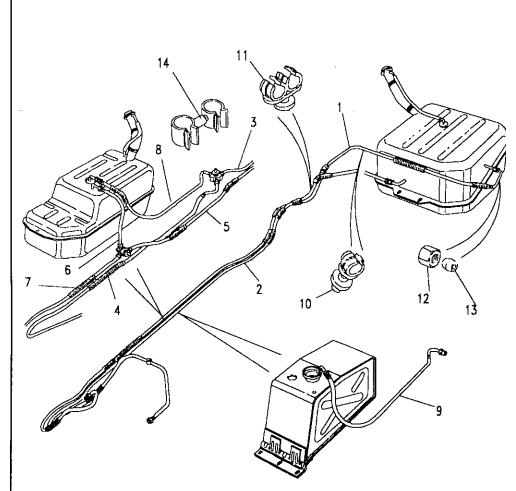
III. Part No.	Description	Qty	Remarks
Defender 110 - Rear ta 1 NRC7979 ESR246	ank to lift pump Pipe fuel Pipe fuel	1	Upto VIN 450724 From VIN 450725
Defender 130 - Rear ta 1 RRC2644	ank to lift pump Pipe fuel	1	
Spill rail to filter to rea 2 NTC2157	ar tank Pipe fuel	1	Upto VIN 328280
Spill rail to filter NTC4604	Pipe fuel	1	From VIN 328281
Defender 110 - Filter t NTC3491	o rear tank Pipe fuel	1	From VIN 328281
Defender 130 - Filter to RRC2645	o rear tank Pipe fuel	1	





537

FUEL SYSTEM AND AIR CLEANER



Model DEFENDER 110 1987 onwards
Page AFJXEC3A

III. Part No.	Description	Qty	Remarks
Defender 110 - Spill rail NTC5729	to rear tank Pipe fuel	1	200Tdi
Defender 130 - Spill rail ESR352	to rear tank Pipe fuel	1	200Tdi
ADDITIONAL FUEL TANK	K - OPTIONAL		
Defender 110 - Rear tan 3 NRC7893 ESR247	nk to tap-feed Pipe fuel Pipe fuel	1	Upto VIN 450722 From VIN 450723
Defender 130 - Rear tan 3 RRC6745	nk to tap-feed Pipe fuel	1	From October 1989
Tap to lift pump-feed 4 NRC8104	Pipe fuel	4	





538

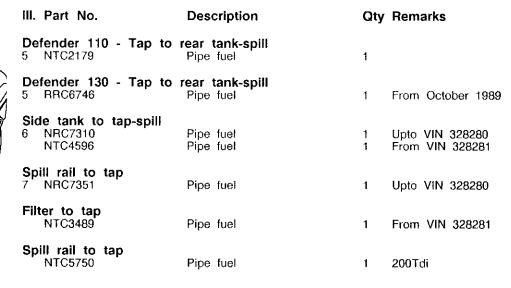
FUEL SYSTEM AND AIR CLEANER

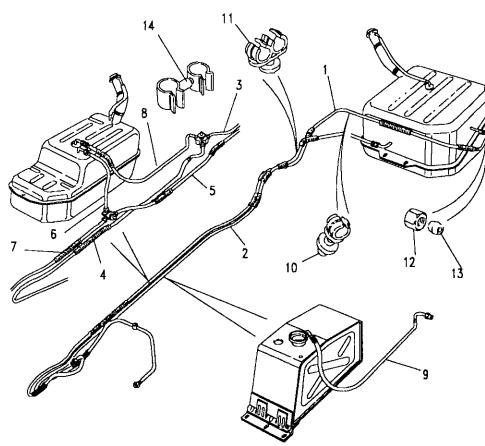
Model

DEFENDER 110 1987 onwards

Page

AFJXEC3A









539

FUEL SYSTEM AND AIR CLEANER

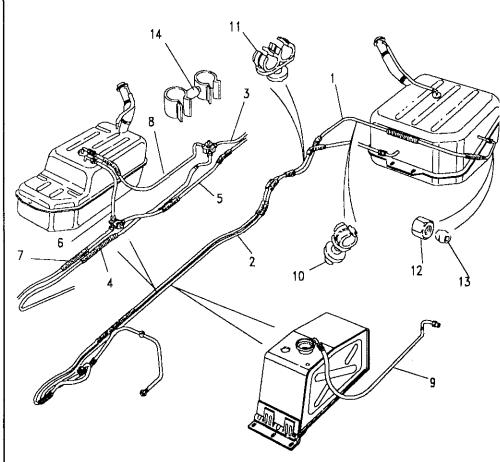
Model

DEFENDER 110 1987 onwards

Page

AFJXEC3A

	III. Part No.	Description	Qty Remarks
<u> </u>	Side tank to ta 8 NRC7303 NTC4595	ap-feed - Pick Up Pipe fuel Pipe fuel	1 Upto VIN 328280 1 From VIN 328281
Í	Side tank to ta 9 NRC8087 NTC4599 10 79121 78122 11 NRC5415 12 603431 NRC9770 13 542846	ap-feed - Station Wagon Pipe fuel Pipe clip-single Pipe clip-single Pipe clip-double Nut union-UNF Nut union-Metric Olive	1 Upto VIN 328280 1 From VIN 328281 4 1 7 A/R Upto VIN 328280 A/R From VIN 328281 A/R Upto VIN 328280
	NRC9771 14 ESR301	Olive Clip swivel	A/R From VIN 328281 1 200Tdi

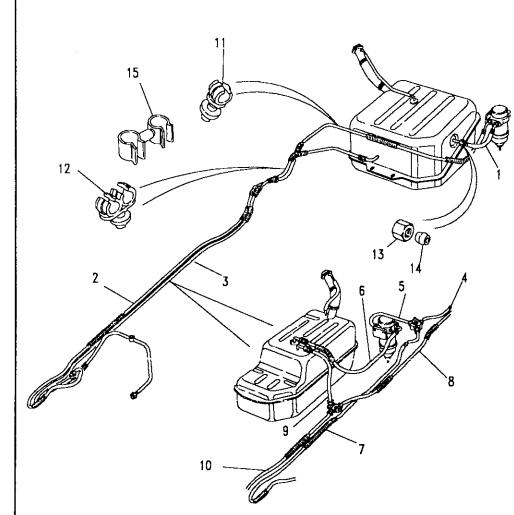






540

FUEL SYSTEM AND AIR CLEANER



Model DEFENDER 110 1987 onwards
Page AFJXEC4A

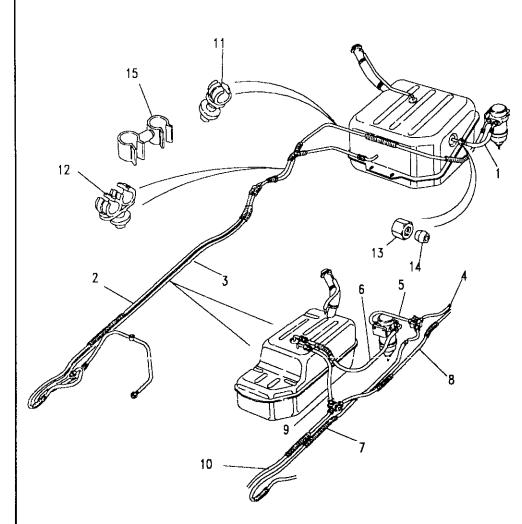
III. Part No.	Description	Qty	Remarks
Tank to sedimentor 1 NRC8462 ESR245	Pipe fuel Pipe fuel	1 1	Upto VIN 450724 From VIN 450725
Defender 110 - Sedimer 2 NRC8103	ntor to lift pump Pipe fuel	1	
Defender 130 - Sedimer 2 RRC2475 RRC6744	ntor to lift pump Pipe fuel Pipe fuel	1 1	Upto October 1989 From October 1989
Spill rail to filter to real 3 NTC2157	r tank Pipe fuel	1	Upto VIN 328280
Spill rail to filter NTC4604	Pipe fuel	1	From VIN 328281
Filter to rear tank NTC3491	Pipe fuel	1	From VIN 328281





541

FUEL SYSTEM AND AIR CLEANER



Model DEFENDER 110 1987 onwards
Page AFJXEC4A

III.	Part No.	Description	Qty	Remarks	
De	fender 110 - Spill rail NTC5729	to rear tank Pipe fuel	1	200Tdi	
De	fender 130 - Spill rail ESR352	to rear tank Pipe fuel	1	200Tdi	
ΑD	DITIONAL FUEL TANI	C - OPTIONAL			
	fender 110 - Rear sec NRC7318	limentor to tap Pipe fuel	1		
De 4	fender 130 - Rear sec RRC6747	limentor to tap Pipe fuel	1	From October 1989	
Front sedimentor to tap 5 NRC7319 Pipe fuel 1					
Si c 6	le tank to front sedim NRC8108 NTC4597	nentor Pipe fuel Pipe fuel	1 1	Upto VIN 328280 From VIN 328281	





15

DEFENDER 110 1987 onwards

542

FUEL SYSTEM AND AIR CLEANER



Model DEFENDER 110 1987 onwards

Page AFJXEC4A

III. Part No.	Description		Remarks	
Tap to lift pump 7 NRC8104	Pipe fuel	1		
Tap to rear tank-spill 8 NTC2179	Pipe fuel	1		
Side tank to tap-spill 9 NRC7310 NTC4596	Pipe fuel Pipe fuel	1	Upto VIN 328280 From VIN 328281	
Spill rail to tap 10 NRC7351 NTC5750	Pipe fuel Pipe fuel	1	200Tdi	
Filter to tap NTC3489 11 79121 79122 12 NRC5415 13 603431 NRC9770 14 542846 NRC9771 15 ESR301	Pipe fuel Pipe clip-single Pipe clip-single Pipe clip-double Nut union-UNF Nut union-Metric Olive Olive Clip swivel	1 4 1 7 A/R A/R A/R A/R	From VIN 328281 Upto VIN 328280	





543 | FUEL SYSTEM AND AIR CLEANER

Model Page

DEFENDER 110 1987 onwards

AFJXEC4B

FUEL SYSTEM - FUEL PIPES - 300TDI

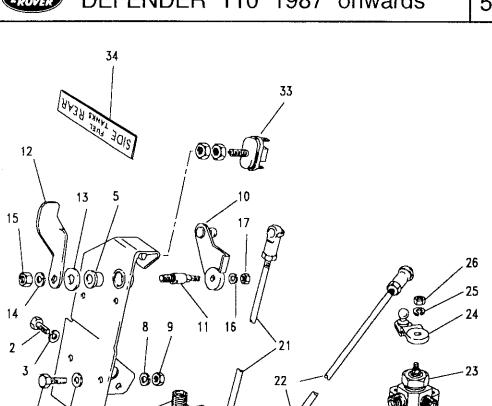
III.	Part No.	Description	Qty	Remarks
1	ESR3133	Pipe fuel - tank/LP	1	110
	ESR3134	Pipe fuel - tank/LP	1	130
2	ESR3118	Pipe fuel twin	1	
		- LP/filter & filter/HP	1	
3	ESR3130	Pipe fuel - sedimentor/LP	1	110
	ESR3128	Pipe fuel - sedimentor/LP	1	130
4	ESR3127	Pipe fuel - spill/tank	1	110
	ESR3124	Pipe fuel - spill/tank	1	130
5	ESR3131	Pipe fuel - ch.over/LP	1	
6	ESR3126	Pipe fuel - spill/ch.over	1	
7	ESR3135	Bracket pipe clip	1	
8	ESR1373	Clip pipe	A/R	





544

FUEL SYSTEM AND AIR CLEANER



18

Model DEFENDER 110 1987 onwards

Page AFJXEC5A

FUEL SYSTEM - TAPS - DUAL TANKS OPTION - DIESEL

ı	II.	Part No.	Description	Qty	Remarks
1		NRC7249	Tap fuel	1	Heelboard
2		FS105107	Screw	2	
3	3	WL105001L	Washer spring	2	
4	Ļ	NRC7230	Bracket support	1	
5	5	NRC6339	Bush	1	
6	}	SH105121L	Screw	1	
7	7	WA105001L	Washer plain	4	
8	3	WL105001L	Washer spring	4	
ξ	}	NH105041L	Nut	4	
1	0	NRC7235	Lever assembly	1	
1	1	NRC7238	Pin	1	
1	2	NRC7311	Lever hand	1	
1	3	WA108051L	Washer plain	1	
		WS108001L	Washer spring	1	Alternative
- 1	4	WL106001L	Washer spring	1	
		WS600051	Washer spring	1	Alternative
1	5	NH106041L	Nut	1	
1	6	WL105001L	Washer spring	1	
1	7	NH105041L	Nut	1 .	





15

34

13

DEFENDER 110 1987 onwards

545

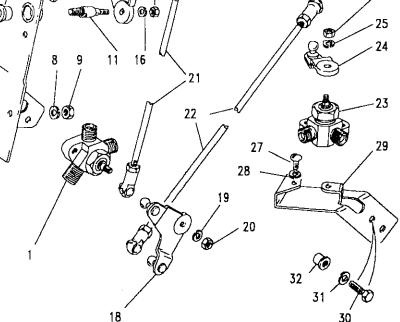
FUEL SYSTEM AND AIR CLEANER

Model Page DEFENDER 110 1987 onwards

AFJXEC5A

FUEL SYSTEM - TAPS - DUAL TANKS OPTION - DIESEL

III.	Part No.	Description	Qty	Remarks
18	NRC7240	Lever assembly	1	
19	WL105001L	Washer spring	1	
20	NH105041L	Nut	1	
21	NTC3455	Control rod	1	Short
22	NTC3457	Control rod	1	Long
	NRC7249	Tap fuel	1	Rear tank
24	NRC7232	Lever assembly	1	
25	WL105001L	Washer spring	1	
26	NH105041L	Nut	1	
27	SP105121	Screw	2	Upto VIN FA436079
	FS105107	Screw	2 2	From VIN FA436080
28	WL105001L	Washer spring	2	
29	NRC7880	Bracket support	1	Upto VIN FA436079
	NTC7398	Bracket support	1	From VIN FA436080
30	SH106141L	Screw	2	
31	WL106001L	Washer spring	2	
32	NN106021	Nutsert	2	
33	510267	Switch fuel change over	1	
	559625	Label	1	

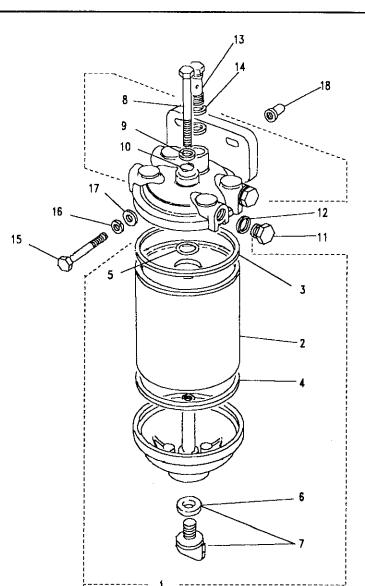






546

FUEL SYSTEM AND AIR CLEANER



Model DEFENDER 110 1987 onwards

Page AFJXGC1A

FUEL SYSTEM - FILTER - DIESEL AND DIESEL TURBO

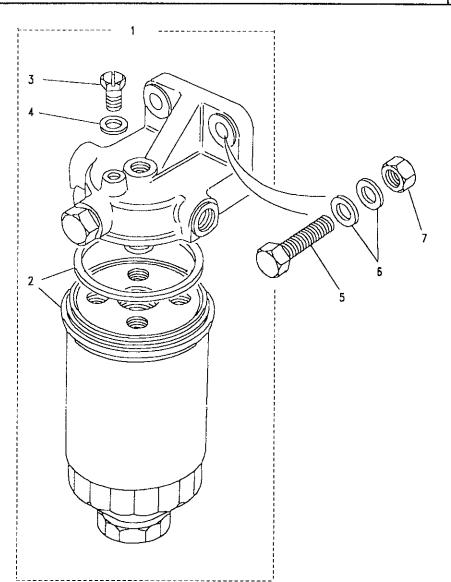
I	III.	Part No.	Description	Qty Remarks
\$ \$ \$ \$ \$ \$ \$ \$ \$ \$ \$ \$ \$ \$ \$ \$ \$ \$ \$	23 45 56 78 9 10 11 11 11 11 11 11 11 11 11 11 11 11	563190 90517711 AAU9903 AAU9902 37H575L 605011 37H7920 37H8119L 522940 37H770L 517689 517706 13H1515L 517976 SH108301L WL108001L WA108051L NN108021	Filter assembly fuel Element Seal top Seal bottom Seal small Seal drain plug Drain plug and seal Bolt Washer O ring Plug blanking Washer Bolt banjo Joint washer Screw Washer spring Washer plain Rivnut	1 1 1 1 1 1 1 1 1 1 1 1 1 1 1 1 2 2 2 2





547

FUEL SYSTEM AND AIR CLEANER



Model DEFENDER 110 1987 onwards

Page AFJXGC2A

FUEL SYSTEM - FILTER - 200TDI

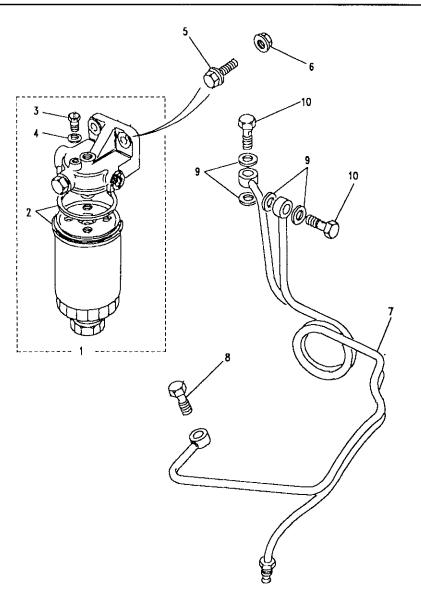
III.	Part No.	Description	Qty Remarks
1	NTC1518	Filter assembly fuel Element and seal Screw bleed Washer sealing Screw Washer plain Nut nyloc	1
2	AEU2147L		1
3	AEU2148L		1
4	AEU2149L		1
5	FS110301L		2
6	WA110061L		4
7	NY110041L		2





548

FUEL SYSTEM AND AIR CLEANER



DEFENDER 110 1987 onwards Model AFJXGC2B Page

FUEL SYSTEM - FILTER - 300TDI

III. Part No.	Description	Qty Remarks
1 NTC1518	Filter assembly fuel	1
2 AEU2147L	Element and seal	i
3 AEU2148L	Screw bleed	1
4 AEU2149L	Washer sealing	1
5 FS110301L	Screw	2
6 FX110041	Nut flange	2
7	Fuel pipe	1 Note(1)
8 ERR1125	Banjo bolt	1
9 ESR354	Washer copper	4
10 NTC3346	Banjo bolt	2
11 ESR3206	Bracket fuel filter	1
12 F\$108201L	Screw filter bracket	1
13 FS108301L	Bolt	2
Note(1)	For fuel pipes see page 544 - 545	

For fuel pipes see page 544 - 545





18

DEFENDER 110 1987 onwards

549

FUEL SYSTEM AND AIR CLEANER



DEFENDER 110 1987 onwards

Page

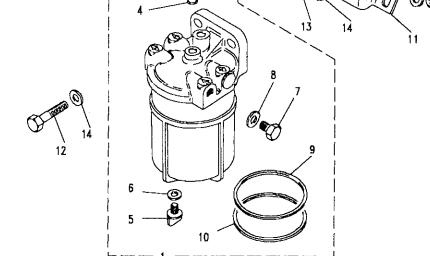
AFJXGC3A

FUEL SYSTEM - SEDIMENTORS - OPTIONAL - DIESEL

III.	Part No.	Description	Qty	Remarks
1	562748 37H8119	Sedimentor Bolt	1	Note(1)
2	522940	Washer	1	
4	37H770	O ring	1	
5	37H7920	Plug drain	i	
6	605011	Seal	1	
7	517689	Plug blanking	1	
8	517706	Joint washer	1	
9	AAU9903	Seal top	1	
	AAU9902	Seal bottom	1	_
11	NRC5623	Bracket support	1	Rear tank
	FS108301L	Bolt	2 2	
13 14	F\$108201L WA108051L	Bolt Washan slain	2	
	WL108001L	Washer plain	4	
_	FN108041L	Washer spring Nut	4	
17	NRC7372	Bracket support	1	Side tank
	FS108251L	Bolt	2	Olde talik
	FS108201L	Bolt	2	
20	WA108051L	Washer plain	4	
21	WL108001L	Washer spring	4	
22	FN108041L	Nut	4	

Note(1)

562748 is used for rear and side tank - alter blanking plugs as required

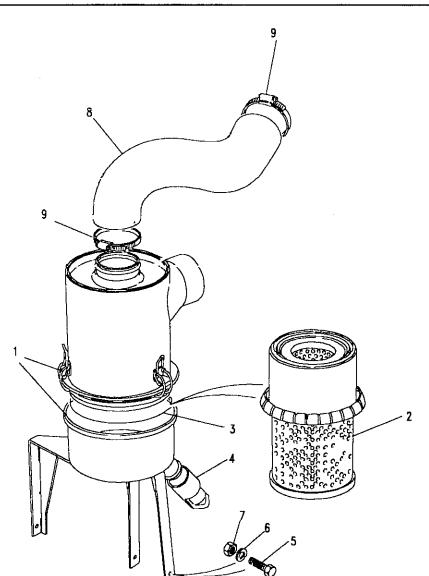






550

FUEL SYSTEM AND AIR CLEANER



Model DEFENDER 110 1987 onwards
Page AFJXPA1A

FUEL SYSTEM - AIR CLEANER - 4 CYLINDER PETROL

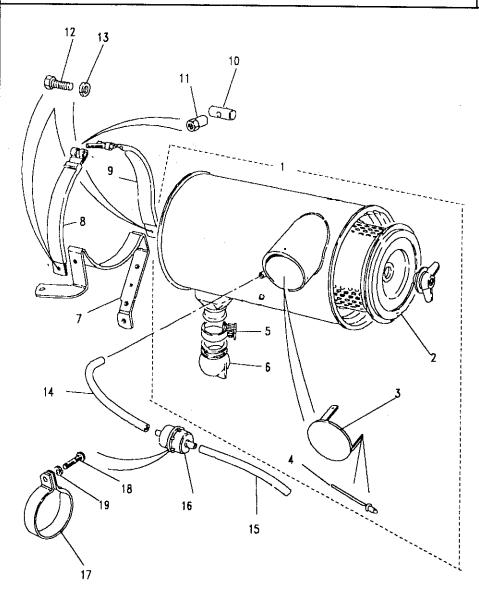
III.	Part No.	Description	Qty	Remarks
1	RRC4002	Air cleaner assembly	1	Upto VIN FA375497
	NTC4183	Air cleaner assembly	1	From VIN FA375498
2	NRC9238	Element	1	
	NRC9239	Nut wing and gasket	1	
3	RRC3746	O ring	1	
4	NRC8955	Valve dump	1	Upto VIN FA375497
	NTC3751	Valve dump	1	From VIN FA375498
5	SH106121L	Screw	3	
6	WL106001L	Washer spring	3	
7	NH106041L	Nut	3	
Air	cleaner to carburette	r		
8	NTC1650	Hose	1	
9	CJ600504L	Clip hose	2	





551

FUEL SYSTEM AND AIR CLEANER



Model DEFENDER 110 1987 onwards
Page AFJXPA2A

FUEL SYSTEM - AIR CLEANER - V8 PETROL

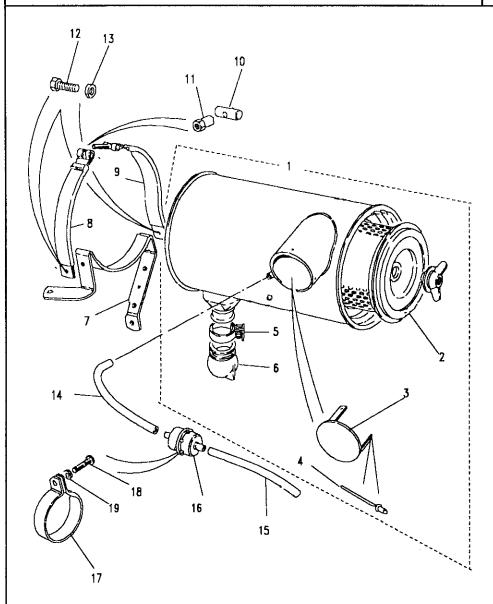
0 EBC2007 Ot 177	Front Rear





552

FUEL SYSTEM AND AIR CLEANER



Model DEFENDER 110 1987 onwards
Page AFJXPA2A

FUEL SYSTEM - AIR CLEANER - V8 PETROL

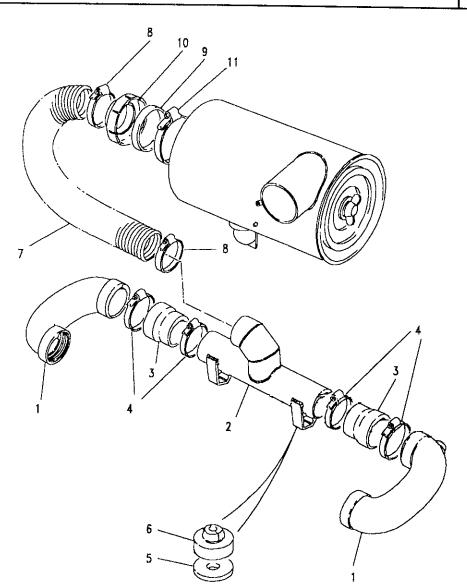
III. Part No.	Description	Qty Remarks
Filter to air cleaner 14 ERC3955	Hose	1
Filter to block 15 ERC3954 16 606168 17 603962 18 79134 19 WL700101	Hose Filter Clip retaining Screw Washer spring	1 1 1 1





553

FUEL SYSTEM AND AIR CLEANER



Model DEFENDER 110 1987 onwards

Page AFJXPA3A

FUEL SYSTEM - AIR INLETS V8 STROMBERG CARBS NON DETOXED

Ш.	Part No.	Description	Qty Remarks
1 2 3 4 5 6 7 8 9 10	ERC5247 ERC5453 ERC5052 RTC3518 4594 603851 ERC5401 CA600424 ERC3899 ERC5400 RTC3502	Elbow air inlet Duct air Hose Clip hose Spacer Grommet Hose air intake Clip hose Seal air intake Adaptor air cleaner Clip hose	2 1 2 4 2 2 1 2 1 1





554

FUEL SYSTEM AND AIR CLEANER

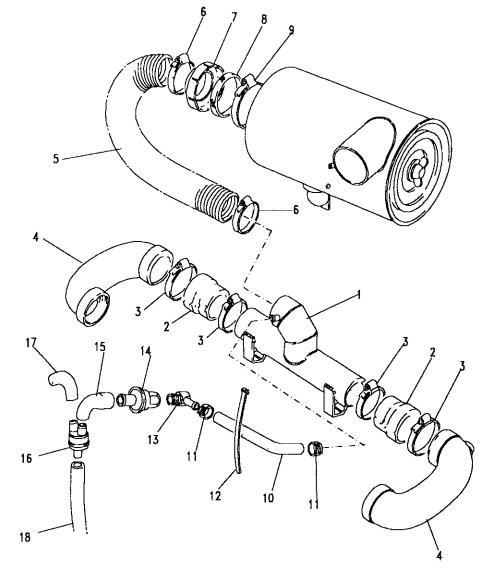
Model Page

DEFENDER 110 1987 onwards

AFJXPA6A

FUEL SYSTEM - AIR INLETS V8 SU CARBS NON DETOXED

III. Part No.	Description	Qty Remarks
1 ETC7193 2 ERC3915 3 RTC3519 4 ERC5247 5 ERC3956 6 ETC5847 7 ERC3894 8 ERC3899 9 RTC3519 10 ETC7199 11 CN100308L 12 594594 13 ETC7201 14 ERC6878 15 ETC7189 16 ETC7189 16 ETC7188 17 611092 18 611097	Duct air inlet Hose Clip hose Elbow Hose Clip hose Adaptor Seal Clip hose Hose breather Clamp hose Cable tie Adaptor assembly Valve check Hose breather Flame trap Hose to rocker cover	1 2 4 2 1 2 1 1 1 1 2 1 1 1 1 1
		•

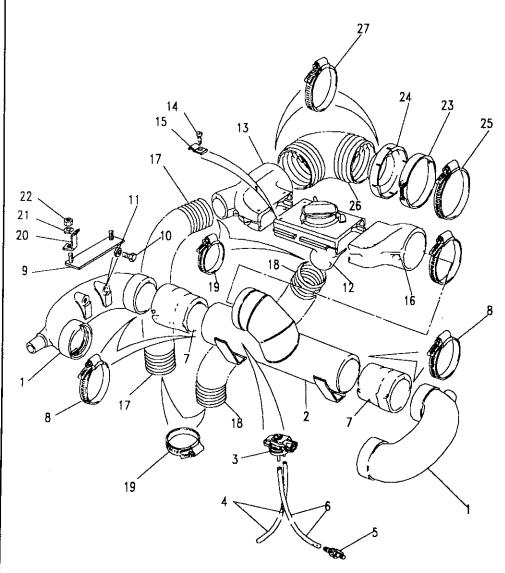






555

FUEL SYSTEM AND AIR CLEANER



Model DEFENDER 110 1987 onwards
Page AFJXPA4A

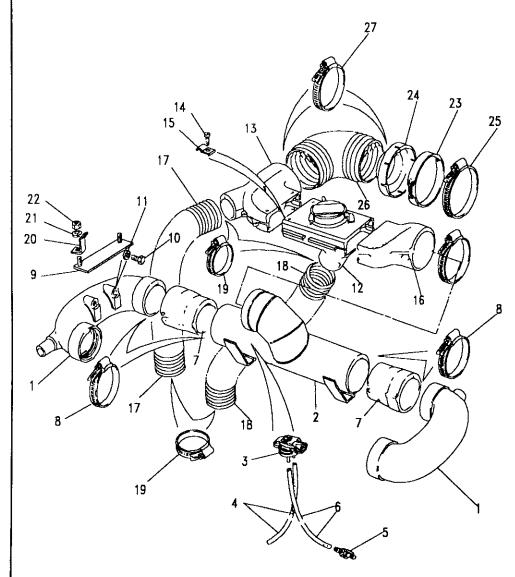
III. Part No.	Description	Qty Remarks
V8 Detoxed 1 ERC9037 2 ERC7144 3 ERC6399 4 614892 5 614866	Elbow air ínlet Duct air Sensor Hose Valve non return	2 1 1 2 1
Sensor to valve 6 614891	Hose	1
Duct to elbow For ERC5052 For ERC3518 For ERC3890 For ERC4591 For ERC4591 For ERC4639 For ERC5147	Hose Clip hose Bracket mounting Screw Washer spring Valve air temp control Adaptor Adaptor	2 4 1 2 1 1 1 1 Air con





556

FUEL SYSTEM AND AIR CLEANER



Model DEFENDER 110 1987 onwards
Page AFJXPA4A

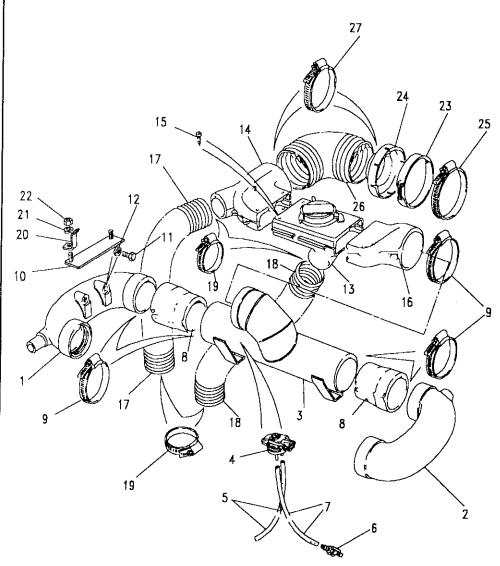
III. Part No.	Description	Qty Remarks
W Detoxed 14 AB600031 15 216708 16 ERC3884 17 ERC4293 18 ERC4294 19 CN100508 20 ERC3891 21 WL600041L 22 NH604041L 23 ERC3899	Screw Clip choke cable Adaptor Hose Hose Clip hose Clip-ATC Valve Washer spring Nut Seal air intake	Qty Remarks 4 1 1 1 4 2 2 2 1
24 ERC5400 25 RTC3502 26 ERC4074 27 CA600424	Adaptor Clip hose Hose Clip hose	1 1 1 2
21 0,1000 12 1	Olip 11030	د





557

FUEL SYSTEM AND AIR CLEANER



Model DEFENDER 110 1987 onwards
Page AFJXPA5A

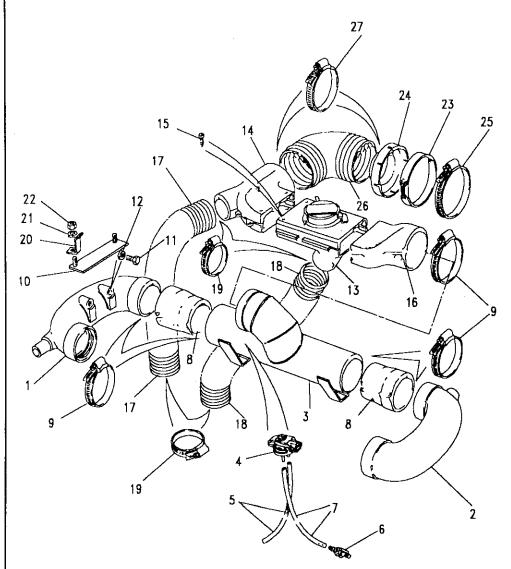
III. Part No.	Description	Qty Remarks
V8 Evaporative Loss 1 ERC7882 2 ERC7881 3 ERC7144 4 ERC7879 5 613601 6 614866	Elbow air inlet RH Elbow air inlet LH Duct air Sensor Hose Valve non return	1 1 1 1 1
Valve to manifold 7 614891	Hose	1
Duct to elbow 8 ERC5052 9 RTC3518 10 ERC3890 11 SH505041L 12 WL108001L 13 ERC4591 14 ETC5147 15 AB610031L	Hose Clip hose Bracket mounting Screw Washer spring Valve air temp control Adaptor Screw	2 4 1 2 2 1 1 4





558

FUEL SYSTEM AND AIR CLEANER



Model DEFENDER 110 1987 onwards
Page AFJXPA5A

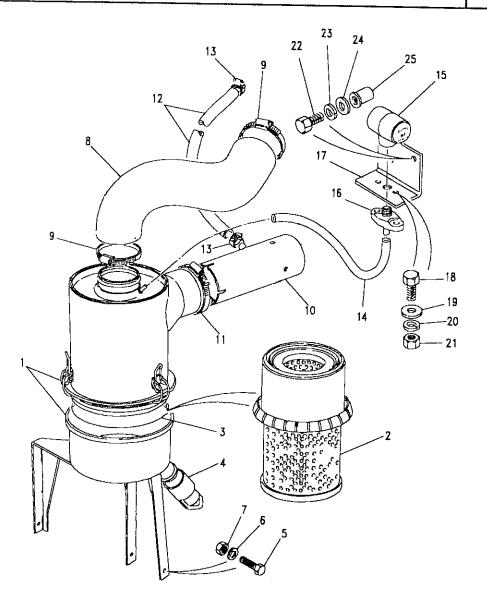
III. Part No.	Description	Qty Remarks
V8 Evaporative Loss		
16 ERC3884	Adaptor	1
17 ERC4293	Hose	1
18 ERC4294	Hose	1
19 CN100508	Clip hose	4
20 ERC3891	Clip ATC valve	2
21 WM600041L	Washer spring	2
22 NH604041L	Nut	2
23 ERC3889	Seal air intake	1
24 ERC5400	Adaptor	1
25 RTC3502	Clip hose	1
26 ERC3956	Hose	1
27 CA600424	Clip hose	2





559

FUEL SYSTEM AND AIR CLEANER



Model DEFENDER 110 1987 onwards
Page AFJXPC1A

FUEL SYSTEM - AIR CLEANER - DIESEL NATURALLY ASPIRATED

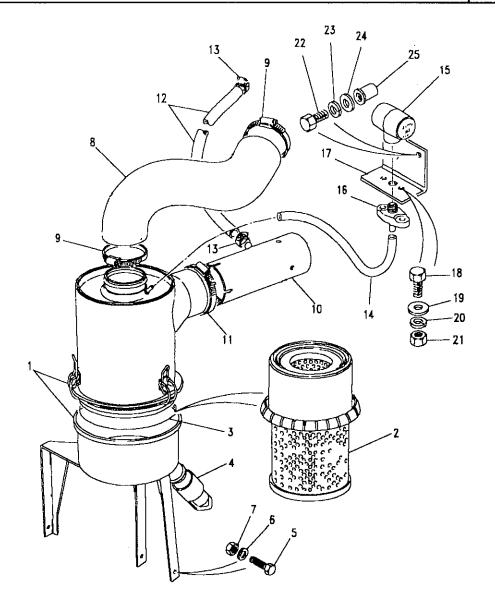
III.	Part No.	Description	Qty	Remarks
1	RRC4002 NTC4183	Air cleaner assembly Air cleaner assembly	1	Upto VIN FA375497
2	NRC9238 NRC9239	Element Nut wing and gasket	1	From VIN FA375498
3	RRC3746	O-Ring	1	
4	NRC8955	Valve dump	1	Upto VIN FA375497
5	NTC3751 SH106121L	Valve dump Screw	1	From VIN FA375498
6	WL106001L	Washer spring	3	
7	NH106041L	Nut	3	
Air	cleaner to manifold			
8	NRC8962	Hose	1	
	CJ600504L NRC8987	Clip hose	2	
10	NTC4612	Resonator Resonator	1	Upto VIN FA375497
11	CJ600504L	Clip hose	1	From VIN FA375498
Res	sonator to top breath	er		
12	ETC7969	Hose	1	From VIN FA375498
13	CJ600164L	Clip hose		From VIN FA375498





560

FUEL SYSTEM AND AIR CLEANER



Model DEFENDER 110 1987 onwards
Page AFJXPC1A

FUEL SYSTEM - AIR CLEANER - DIESEL NATURALLY ASPIRATED

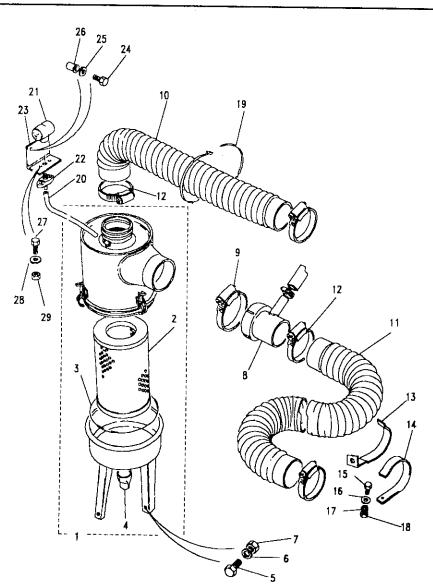
III. Part No.	Description	Qty Remarks
Air cleaner to rest 14 NTC4187 15 NTC4611 16 NTC4224 17 RRC3011 18 SH106161L 19 WA106041L 20 WL106001L	·	1) 1)From VIN 1)FA375498 1) 2) 2) 2) 2)
21 NH106041L 22 SH106121L 23 WL106001L 24 WA106041L 25 NN106011L	Nut Screw Washer spring Washer plain Rivnut	2) 2) 2) 2)





561

FUEL SYSTEM AND AIR CLEANER



Model DEFENDER 110 1987 onwards
Page AFJXPC2A

FUEL SYSTEM - AIR CLEANER - DIESEL TURBO

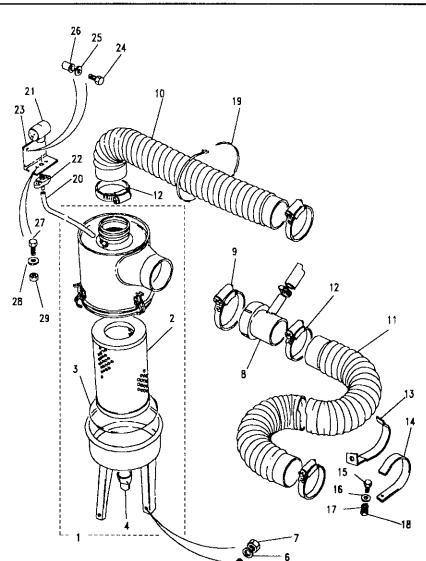
III.	Part No.	Description	Qty	Remarks
1 2 3 4 5 6 7 8 9 10 11 12 13	NTC4183 NRC9238 RRC3746 NTC3751 SH106121L WL106001L NH106041L NTC4655 RRC5528 CJ600564 NTC2660 NTC2830 CJ600504 NTC3778 NTC3778 ESR1004	Air cleaner assembly Element O ring Valve dump Screw Washer spring Nut Adaptor air cleaner Adaptor air cleaner Clip hose Hose-air cleaner to turbo Hose-wing to air cleaner Clip hose Bracket retaining LHD Bracket retaining RHD Bracket retaining RHD	1	Note(1) Upto VIN 372172 From VIN 372173





562

FUEL SYSTEM AND AIR CLEANER



Model DEFENDER 110 1987 onwards

Page AFJXPC2A

FUEL SYSTEM - AIR CLEANER - DIESEL TURBO

Ш.	Part No.	Description	Qty	Remarks
15	SH106207L	Screw	1	
16	WA106047L	Washer plain	2	
17	WL106001L	Washer spring	2	
18	NH106047L	Nut	1	
19	594594	Cable Tie	1	
20	NTC4187	Hose-air clnr/indicator	1	
	RRC5727	Hose	1	Note(1)
21	RRC2800	Indicator restriction	1	Upto VIN 331869
	NTC4611	Indicator restriction	1	From VIN 331870
22	NTC4224	Flange adaptor	1	
23	RRC3011	Bracket support	1	
24	SH106121L	Screw	2	
25	WL106047L	Washer plain	2	
26	NN106011L	Nutsert	2	
27	SH106161L	Screw	2	
28	WA106041L	Washer plain	2 2	
29	NH106041L	Nut	2	

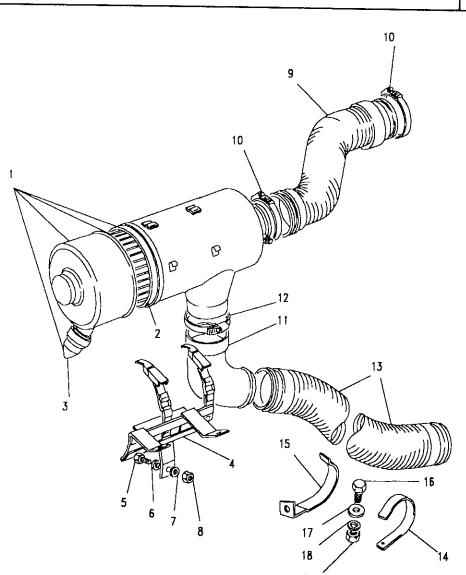
Note(1) For vehicles with raised air intake





563

FUEL SYSTEM AND AIR CLEANER



Model DEFENDER 110 1987 onwards
Page AFJXPC3A

FUEL SYSTEM - AIR CLEANER - 200TDI

III. Part No.	Description	Qty Remarks
1 ESR370 2 NTC6660 NRC9239 3 NRC8955 4 ESR276 5 FS106161 6 WA106041L 7 WL106001L 8 NH106041L 9 ESR415 10 STC128 11 ESR228 12 CN100908L 13 ESR184 14 ESR1004 15 NTC3778 16 SH106207L 17 WA106047L 18 WL106007L 19 NH106047L	Air cleaner assembly Element Nut wing and gasket Valve dump Cradle Screw Washer plain Washer spring Nut Hose-air cleaner to turbo Clip hose Elbow Clip hose Hose-intake to air clnr Bracket retaining Bracket retaining Screw Washer plain Washer spring Nut	1 1 1 1 3 3 3 3 3 1 2 1 1 1 1 1 1 1 1 1





564

FUEL SYSTEM AND AIR CLEANER

Model

DEFENDER 110 1987 onwards

Page

AFJXPC3B

FUEL SYSTEM - AIR CLEANER - 300TDI

, 8	2	9	5
6	4 3 4		
8	10	9	12

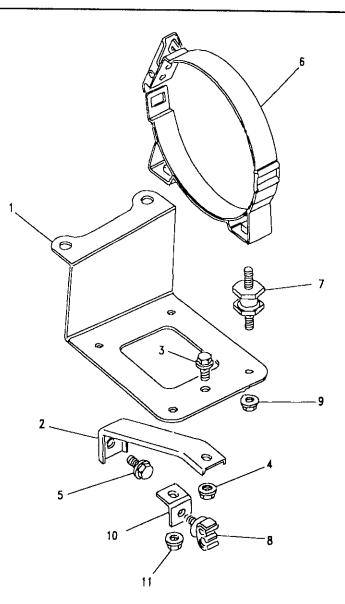
Ш.	Part No.	Description	Qty Remarks
Air 1 2 3 4 5 6 7	cleaner assembly ESR2102 ESR2623 NRC8955 NRC9239 ESR2731 ESR3028 ESR3032 CN100708	Air cleaner asseembly Filter element Valve dump Nut & gasket Hose air cleaner to turbo Hose intake to dump valve Hose dump to air cleaner Clip hose	1 1 1 1 1 1 1 1 1 4
11	CN100908 ESR3162 ERR4926 CN100258	Clip hose Dump valve & bracket assy Hose cyclone to a/cleaner Clip hose	2 1 1 1





565

FUEL SYSTEM AND AIR CLEANER



Model DEFENDER 110 1987 onwards
Page AFJXPC3C

FUEL SYSTEM - AIR CLEANER - 300TDI

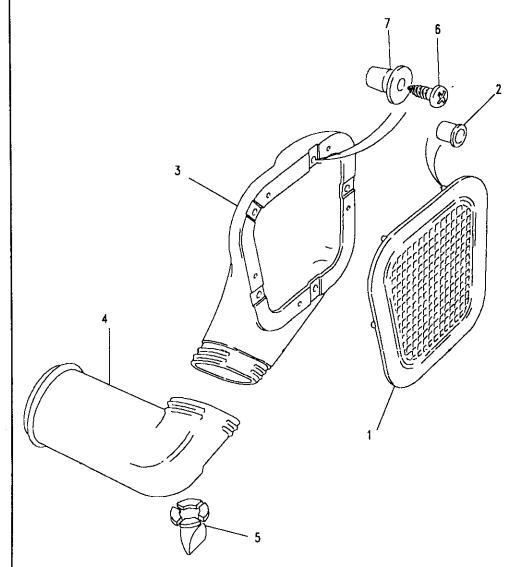
III. Part No.	Description	Qty Remarks
Air cleaner mountings 1 ERR2850 2 ERR2851 3 FS108161L 4 FN108041L 5 FS108201L 6 ERR4688 7 ERR2337 8 ESR1373 9 FN106047L 10 NRC2089 11 FN106047L	Bracket mounting air clean Strut air cleaner bracket Screw flange Nut flanged Screw flange Strap air cleaner Mounting rubber flexible Clip pipe Nut flanged Bracket mounting rear	1 1 1 1 1 2 4 1 2 1 2





566

FUEL SYSTEM AND AIR CLEANER



Model DEFENDER 110 1987 onwards
Page AFJXPC5A

FUEL SYSTEM - AIR INTAKE - DIESEL TURBO & 200TDI

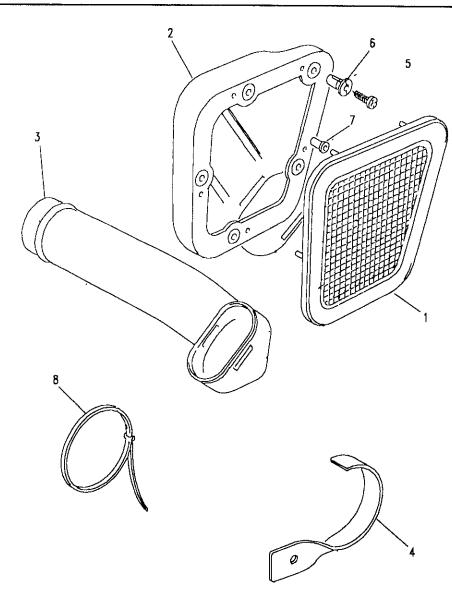
III. Part No.	Description	Qty Remarks
1 MWC2501	Grille air intake	1
2 359526	Bush badge fixing	5
3 MWC1826	Duct air	1 Upper
4 MWC1827	Duct air	1 Lower
5 MUC2417	Valve dump	1
6 AB608047	Screw	5
7 AFU1926L	Nut captive	5





567

FUEL SYSTEM AND AIR CLEANER



Model DEFENDER 110 1987 onwards
Page AFJXPC5B

FUEL SYSTEM - AIR INTAKE - 300TDI

III. Part No.	Description	Qty Remarks
Air intake 1 BTR6188 2 ESR3173 3 ESR3175 4 ESR2315 5 AB608041 6 AFU1926 7 AJU1136 8 359526 9 594594	Grille air intake Duct air upper RH Duct air lower RH Bracket intake support Screw - air duct Nut captive Stud anchor Bush friction Tyrap strap	1 1 1 1 5 5 5 5

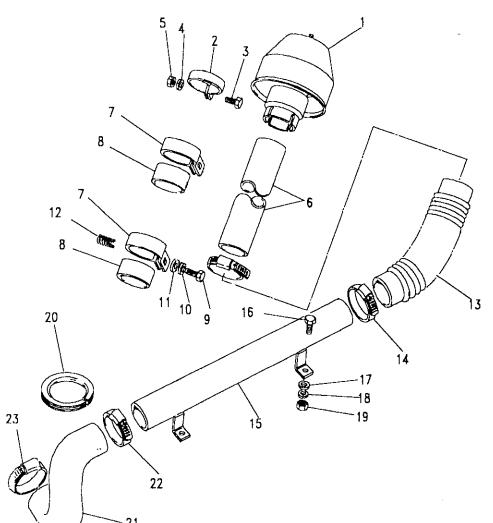




568

Note(1)

FUEL SYSTEM AND AIR CLEANER



Model DEFENDER 110 1987 onwards
Page AFJXPC4A

FUEL SYSTEM - RAISED AIR CLEANER - 4 CYLINDER

200Tdi - see page 569

III.	Part No.	Description	Qty	Remarks
No	t suitable for 200Tdi	- Note(1)		
1	NRC6920	Air cleaner assembly	1	Raised
2	NRC6919	Clamp air cleaner	1	
3	FS106201L	Flange screw	1	
	WL106001L	Washer spring	1	
5	NH106041L	Nut	1	
6	NRC7457	Pipe air cleaner	1	
7	NRC7154	Clamp pipe	2	Upto VIN 323866
	NTC4257	Clamp pipe	2	From VIN 323867
8	276426	Seal	2	
9	FS106201L	Flange screw	2 2 2 2 2 2	
10	WA106041L	Washer plain	2	
11	WL106001L	Washer spring	2	
12	ML106015	Insert helicoil	2	
13	NRC6254	Hose	1	
14	CJ600504L	Clip hose	2	
15	NRC9107	Pipe assembly	1	
	SH106121L	Screw	4	
	WA106041L	Washer plain	4	
	WL106001L	Washer spring	4	
	NH106041L	Nut	4	
	MTC7513	Strip seal	A/R	
21		Hose (to air cleaner)	1	
	CJ600504L	Clip hose	1	
23	RTC3518	Clip hose	1	

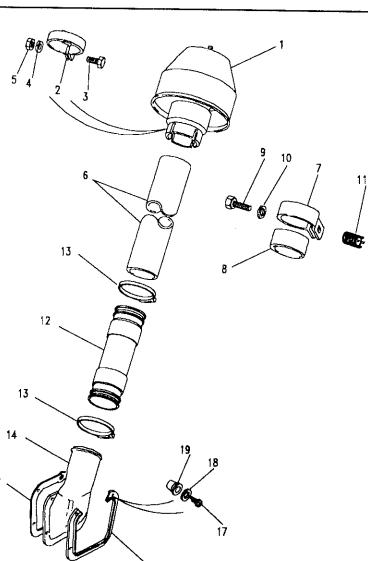






569

FUEL SYSTEM AND AIR CLEANER



Model DEFENDER 110 1987 onwards
Page AFJXPC6A

FUEL SYSTEM - RAISED AIR CLEANER - 200TDI

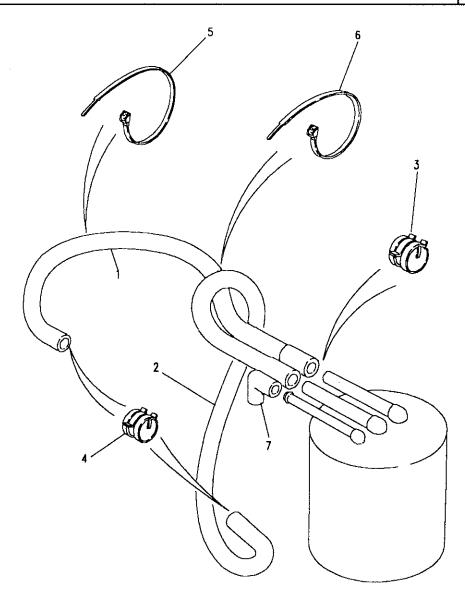
III.	Part No.	Description	Qty	Remarks
11 12 13 14 15 16 17	NRC6920 NRC6919 SH106207L WA106047L NH106047L NRC7457 NTC4257 276426 SH106207L WA106047L ML106015 ESR1128 ESR1269 ESR1127 ESR1255 ESR1265 AB608067L WA105001L AJU1136L	Air cleaner assembly Clamp air cleaner Screw Washer plain Nut Pipe air cleaner Clamp pipe Seal Screw Washer plain Insert helicoil Hose Clip hose Duct air Clamp Gasket Screw Washer plain Snapsac	1 1 1 1 1 1 1 1 2 2 2 2 2 2 1 2 1 1 1 6 6 5 5	Raised





570

FUEL SYSTEM AND AIR CLEANER



Model DEFENDER 110 1987 onwards
Page AFJXTA1A

FUEL SYSTEM - EVAPORATIVE LOSS - 4 CYLINDER PETROL

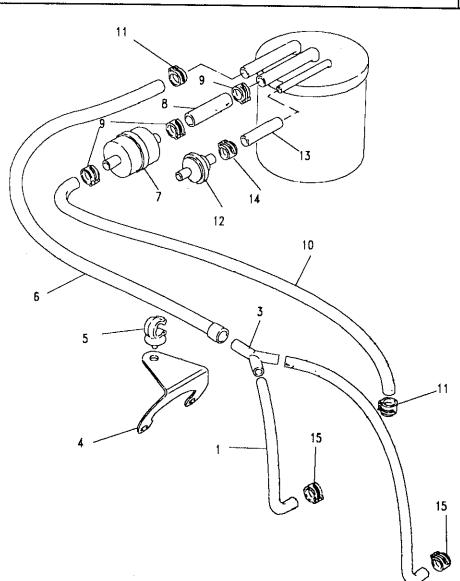
III. Part No.	Description	Qty Remarks
Carburetter to canister 1 ETC6932	Hose	1
Engine to canister 2 ETC5397	Hose	1
3 UKC3798L 4 UKC3803L 5 UKC6683L 6 C45099 7 577458	Clamp hose Clamp hose Strap Strap Elbow rubber	2 2 1 1





571

FUEL SYSTEM AND AIR CLEANER



Model DEFENDER 110 1987 onwards
Page AFJXTA2A

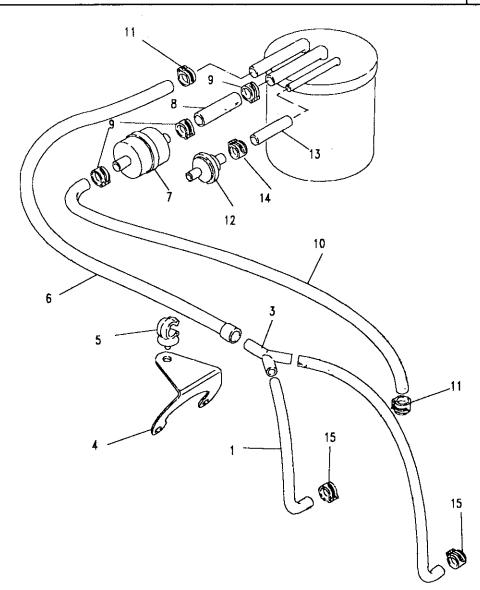
FUEL SYSTEM - EVAPORATIVE LOSS - V8 PETROL

III. Part No.	Description	Qty	Remarks
Y piece to carburetter 1 NTC3763 2 NTC3764	Hose Hose	1	110mm 293mm
3 566724L 4 NTC3862 5 NTC3863	Y piece Bracket support Pipe clip	1 1 1	
Y piece to filter 6 NTC3766	Hose	1	
7 606168	Filter	1	
Filter to canister 8 ERC4176 ETC5397 9 UKC3794L	Hose Hose Clamp hose	1 1 3	RHS LHS





572 | FUEL SYSTEM AND AIR CLEANER



Model DEFENDER 110 1987 onwards AFJXTA2A Page

FUEL SYSTEM - EVAPORATIVE LOSS - V8 PETROL

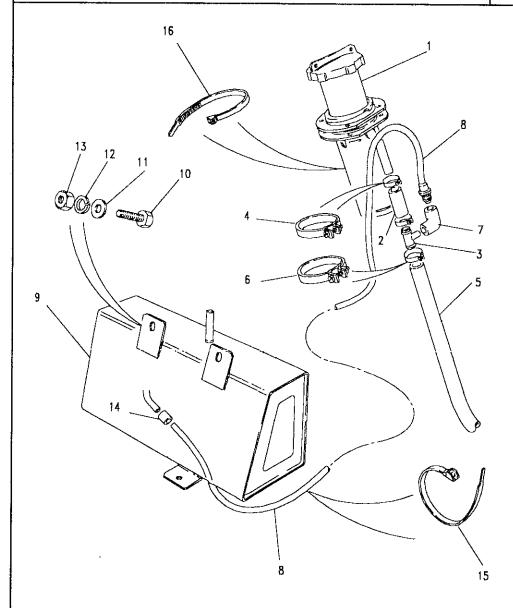
III. Part No.	Description	Qty Remarks
Engine to canister 10 ETC5398 ERC3955 11 UKC3798L 12 NTC3891	Hose Hose Clamp hose Valve pressure/vacuum	1 RHS 1 LHS 2 1
Valve to canister 13 ERC4176 14 UKC3795L 15 UKC3803L	Hose Clamp hose Clamp hose	1 1 2





573

FUEL SYSTEM AND AIR CLEANER



Model DEFENDER 110 1987 onwards
Page AFJXTA3A

FUEL SYSTEM - EVAPORATIVE LOSS - HCPU - SINGLE FUEL TANK

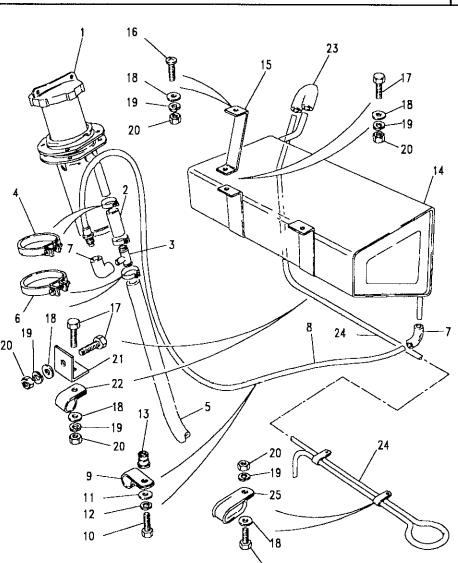
III. Part No.	Description	Qty Remarks
1 NRC2536 2 NRC2159 3 NRC2652 4 CN100168L 5 ESR1287 6 603887 7 577458 8 NRC9508 9 NRC9472 10 FS108251L 11 WA108051L 12 WL108001L	Fuel Filler Connection hose Tee Piece Clip hose Hose breather Clip hose Elbow rubber Pipe Catch tank Screw Washer plain Washer spring	1 1 3 1 Australia 1 2 1 1 2 2 2
13 FN108041L 14 577459	Nut Connector	2 1
Pipe to tie bar 15 C45099L	Cable Tie	1
To fuel filler neck 16 UKC6683L	Cable Tie	1





574

FUEL SYSTEM AND AIR CLEANER



Model DEFENDER 110 1987 onwards

Page AFJXTA4A

FUEL SYSTEM - EVAP LOSS - STATION WAGON - SINGLE FUEL TANK

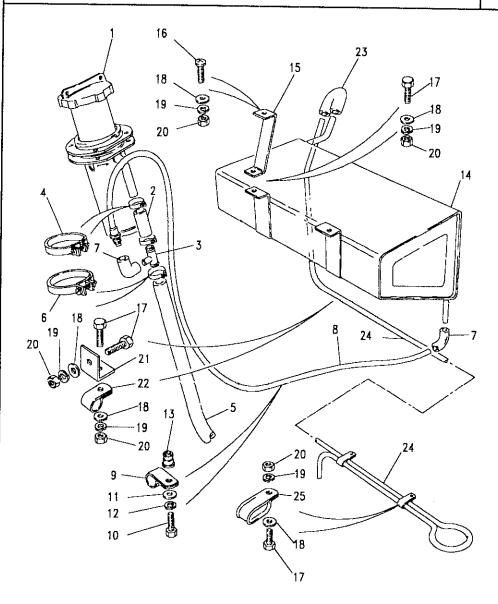
111.	Part No.	Description	Qty Remarks
1 2 3 4 5 6 7 8 9 10	NRC2536 NRC2159 NRC2652 CN100168L NRC2214 603887 577458 NRC2195 CP105081 SH105121	Fuel Filler Connection hose Tee piece Clip hose Hose breather Clip hose Elbow rubber Pipe Clip retaining Screw	1 1 1 3 1 1 2 1 2 3
11 12 13	WA105001 WL105001 NN105011	Washer plain Washer spring Nutsert	3 3 3





575

FUEL SYSTEM AND AIR CLEANER



Model DEFENDER 110 1987 onwards
Page AFJXTA4A

FUEL SYSTEM - EVAP LOSS - STATION WAGON - SINGLE TANK

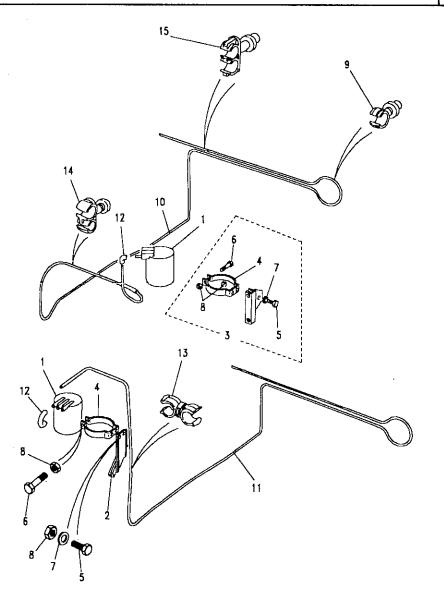
III.	Part No.	Description	Qty	Remarks
14 15 16 17 18 19 20 21 22 23 24 25	592326 NRC2087 SE106161 SH106161 MRC5695 WL106001 NH106041L NRC2089 CP106081 611110 NRC2015 543589	Catch tank Bracket mounting Screw Screw Washer plain Washer spring Nut Bracket mounting Clip retaining Connector Pipe Clip retaining	1 2 2 6 6 8 8 2 2 1 1 2	Front





576

FUEL SYSTEM AND AIR CLEANER



Model DEFENDER 110 1987 onwards
Page AFJXTA5A

FUEL SYSTEM - EVAPORATIVE LOSS - HCPU

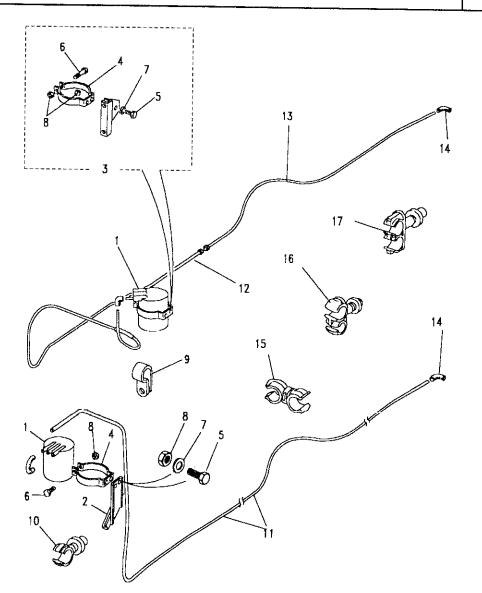
III.	Part No.	Description	Qty	Remarks
1	AFU1085L	Canister charcoal	1	
2	NRC5844	Bracket support	1	Australia
3	ESR1278	Bracket support	1	No longer available
4	NRC4776	Clamp	1	
5	SH106141L	Screw	ż	
6	SH106351L	Screw	1	
7	WL106001L	Washer spring	2	
8	NY106041L	Nut	3	
9	79122	Pipe Clip	4	
Ca	nister to catch tank			
	NTC1048	Pipe	1	
11	NRC9507	Pipe	i	Australia
12	577458	Elbany subbas		
	NTC3333	Elbow rubber	2	
	NRC5415	Clip swivel	7	110
	79158	Pipe Clip	2	V8
10		Pipe Clip	3	
	CP108081L	Clip retaining	1	





577

FUEL SYSTEM AND AIR CLEANER



Model DEFENDER 110 1987 onwards
Page AFJXTA6A

FUEL SYSTEM - EVAP LOSS - REGULAR AND STATION WAGON

Note(1) Station Wagon - single fuel tank - RHS Regular and Station Wagon - dual fuel tanks - LHS

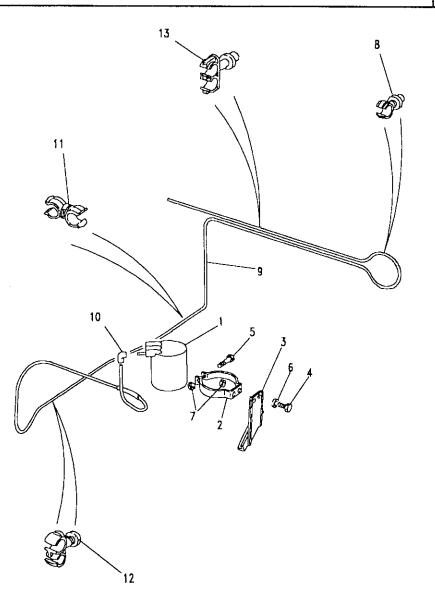
Note(2) Station Wagon - single fuel tank - LHS





578

FUEL SYSTEM AND AIR CLEANER



Model DEFENDER 110 1987 onwards
Page AFJXTA7A

FUEL SYSTEM - EVAPORATIVE LOSS - DEFENDER 130

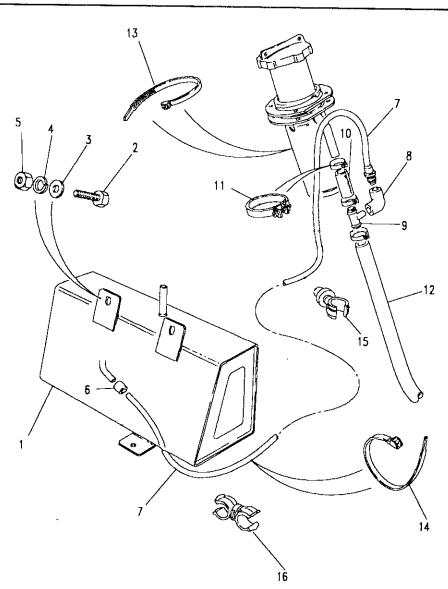
	III,	Part No.		Description	Qty	Remarks
	1	AFU1085L		Canister charcoal	1	
	2	NRC4776		Clamp support	1	
	3	NRC9865		Bracket support	1	No longer available
	4	SH106141L		Screw	2	
	5	SH106351L		Screw	1	
	5	WL106001L		Washer spring	2	
	7	NY106041L		Nut	1	
•	8	79122		Pipe clip	2	Note(1) and (3)
	^	79122		Pipe clip	3	Note(2)
,	9	NTC1048		Pipe	1	Note(1) and (2)
	• •	ESR422		Pipe	1	Note(3)
		577458		Elbow rubber	2	
	11	NTC3333		Clip swivel	4	Note(1)
		NTC3333		Clip swivel	2	Note(2)
	12	NTC3333		Clip swivel	6	Note(3)
		NRC5415		Pipe Clip	2	V8
	IJ	79158		Pipe Clip	3	
	Not	e(1) e(2) e(3)	Chassis cab	- single fuel tank - twin fuel tanks single fuel tank		





579

FUEL SYSTEM AND AIR CLEANER



Model DEFENDER 110 1987 onwards
Page AFJXTA8A

FUEL SYSTEM - EVAP LOSS SINGLE FUEL TANK - DEFENDER 130

III.	Part No.	Description	Qty	Remarks
	NRC9472 FS108251L WA108051L WL108001L FN108041L 577459 ESR419 ESR421 577458 NRC2652 NRC2159 CN100168L ESR1287 UKC6683L C45099 79122 NTC3333 NTC3333	Catch tank Screw Washer plain Washer spring Nut Connector Pipe Pipe Elbow Tee piece Connection Clip hose Pipe breather Cable tie Cable tie Pipe clip Clip swivel Clip swivel	1 2 2 2 2 1 1 1 1 1 1 1 1 1 1 1 2 4 3	Chassis cab Crew cab Chassis cab Crew cab

